

17 Queen Street, Pingelly Western Australia 6308 Telephone: 9887 1066 admin@pingelly.wa.gov.au

Council Agenda

Shire of Pingelly

Ordinary Council Meeting

17 May 2023

DISCLAIMER

No responsibility whatsoever is implied or accepted by the Shire of Pingelly for any act, omission or statement or intimation occurring during Council or Committee meetings or during formal/informal conversations with staff. The Shire of Pingelly disclaims any liability for any loss whatsoever and howsoever caused arising out of reliance by any person or legal entity on any such act, omission or statement or intimation occurring during Council or Committee meetings or discussions. Any person or legal entity that act or fails to act in reliance upon any statement does so at the person's or legal entity's own risk.

In particular and without derogating in any way from the broad disclaimer above, in any discussion regarding any planning application or application for a licence, any statement or limitation of approval made by a member or officer of the Shire of Pingelly during the course of any meeting is not intended to be and is not taken as notice of approval from the Shire of Pingelly. The Shire of Pingelly warns that anyone who has an application lodged with the Shire of Pingelly must obtain and only should rely on WRITTEN CONFIRMATION of the outcome of the application, and any conditions attaching to the decision made by the Shire of Pingelly in respect of the application.

MISSION STATEMENT

To enhance the quality of life for the people of Pingelly through the provision of leadership, services and infrastructure.



Notice of Meeting

Notice is given that a meeting of the Council will be held in the Council Chambers, 17 Queen Street, Pingelly on 17 May 2023, commencing at 2.00pm.

Your attendance is respectfully requested.

Disclaimer

The recommendations contained in this agenda are officers' recommendations only and should not be acted upon until Council has resolved to adopt those recommendations. The resolutions of Council should be confirmed by perusing the minutes of the Council meeting at which these recommendations were considered. Members of the public should also note that they act at their own risk if they enact any resolution prior to receiving official written notification of Councils decision.

Andrew Dover

Chief Executive Officer

PUBLIC QUESTION TIME INFORMATION

The Shire of Pingelly welcomes community participation during public question time. This document is to be read in conjunction with the *Shire of Pingelly Standing Orders Local Law 2017* and the *Local Government Act 1995* and the *Local Government (Administration) Regulations 1996.*

- 1. A member of the public who raises a question during question time must:
 - a. be in attendance at the meeting;
 - b. first state their name and address;
 - c. direct the question to the Presiding Member;
 - d. ask the question briefly and concisely;
 - e. limit any preamble to matters directly relevant to the question; and
 - f. ensure that the question is not accompanied by any expression of opinion, statement of fact or other comment, except where necessary to explain the question.
- <u>2.</u> Each member of the public with a question is entitled to ask up to 3 questions before other members of the public will be invited to ask their questions.
- 3. Where a member of the public seeks a written response to their questions to be tabled at a meeting, the member of the public must submit their questions to Council by no later than 12 noon on the day prior to the meeting date of which the response is to be tabled.
- 4. Where a member of the public submits their questions after 12 noon on the day prior to the meeting date of which the response is to be tabled, a written response may be provided at the discretion of the presiding member.
- <u>5.</u> Where a member of the public submits a written question after 12 noon the day prior to the meeting at which they are to be tabled, a verbal response may be provided at the meeting.
- <u>6.</u> A member of the public may ask questions without notice at a meeting, provided they present a written copy of their questions to Council prior to the commencement of the meeting.

Questions may be submitted by e-mail to admin@pingelly.wa.gov.au.

TABLE OF CONTENTS

DISCL	AIMER	1
	of Meeting	
Disclai	mer	
1.	DECLARATION OF OPENING / ANNOUNCEMENT OF VISITORS	
2.	ACKNOWLEDGEMENT OF COUNTRY	
3.	ANNOUNCEMENTS BY THE PRESIDING MEMBER	
4.	RECORD OF ATTENDANCE / APOLOGIES / APPROVED LEAVE OF ABSENCE	5
5.	RESPONSE TO PREVIOUS PUBLIC QUESTIONS TAKEN ON NOTICE	
6.	PUBLIC QUESTION TIME	
7.	APPLICATIONS FOR LEAVE OF ABSENCE	5
8.	DISCLOSURES OF INTEREST	
9.	CONFIRMATION OF MINUTES OF PREVIOUS MEETINGS	5
9.1	Ordinary Meeting – 19 April 2023	
10.	PETITIONS / DEPUTATIONS / PRESENTATIONS / SUBMISSIONS	5
11.	ITEMS BOUGHT FORWARD DUE TO PERSONS ATTENDING	5
12.	REPORTS OF COMMITTEES	6
12.1	Reports of Committees of Council	6
12.1.2	Bush Fire Advisory Committee Meeting 26 April 2023	7
12.2	Reports of Council Delegates on External Committee	10
13.	REPORTS FROM COUNCILLORS	11
13.1	Cr William Mulroney (President)	11
13.2	Memorials	11
14	OFFICE OF THE CHIEF EXECUTIVE OFFICER	
14.1	Lease Expressions of Interest - Old Courthouse	12
14.2	Submission on State Electoral Boundaries	23
15.	DIRECTORATE OF CORPORATE AND COMMUNITY SERVICES	30
15.1	Monthly Statement of Financial Activity – April 2023	30
15.2	Accounts Paid by Authority – April 2023	49
15.3	Budget Amendment– purchase Forest mulcher for vegetation clearing	59
16.	DIRECTORATE OF WORKS	
16.1	Proposed Shed	63
17.	ELECTED MEMBERS MOTIONS OF WHICH PREVIOUS NOTICE HAS BEEN GIVEN	68
18.	NEW OR URGENT BUSINESS INTRODUCED BY DECISION OF THE MEETING	68
19.	CONFIDENTIAL ITEMS	
19.1	Confidential Item - Tender - Design and Construction of the West Pingelly Bushfire Brigade	
	Building	
20.	CLOSURE OF MEETING	68

1. DECLARATION OF OPENING / ANNOUNCEMENT OF VISITORS

The Chairman to declare the meeting open.

2. ACKNOWLEDGEMENT OF COUNTRY

We acknowledge the Noongar people of this area and recognise their continuing connection to land, waters and community. We pay respect to both the Aboriginal and non-Aboriginal people past, present and emerging.

3. ANNOUNCEMENTS BY THE PRESIDING MEMBER

4. RECORD OF ATTENDANCE / APOLOGIES / APPROVED LEAVE OF ABSENCE

Councillor Karmvir Singh has approved leave of absence for the May 2023 Ordinary Council Meeting.

- 5. RESPONSE TO PREVIOUS PUBLIC QUESTIONS TAKEN ON NOTICE
- 6. PUBLIC QUESTION TIME
- 7. APPLICATIONS FOR LEAVE OF ABSENCE
- 8. DISCLOSURES OF INTEREST
- 9. CONFIRMATION OF MINUTES OF PREVIOUS MEETINGS
- 9.1 Ordinary Meeting 19 April 2023

Statutory Environment:

Section 5.22 of the *Local Government Act* provides that minutes of all meetings are to be kept and submitted to the next ordinary meeting of the council or the committee, as the case requires, for confirmation.

Voting Requirements: Simple Majority		
Recommendation:		
That the Minutes of the Ordinary Meeting of the Council of the Shire of Pingelly held in the Council Chambers on 19 April 2023 be confirmed.		
Moved:	_Seconded:	

10. PETITIONS / DEPUTATIONS / PRESENTATIONS / SUBMISSIONS

11. ITEMS BOUGHT FORWARD DUE TO PERSONS ATTENDING

12. REPORTS OF COMMITTEES

12.1 Reports of Committees of Council

Audit & Risk Committee
 Full Council

Bush Fire Advisory Committee
 Member – Cr Narducci
 Deputy – Cr Hotham

Chief Executive Officer Performance Review Committee

Member – Shire President Member – Deputy PresidentMember – Cr Hotham

12.1.2 Bush Fire Advisory Committee Meeting 26 April 2023

Statutory Environment:

Section 5.22 of the *Local Government Act* provides that minutes of all meetings are to be kept and submitted to the next ordinary meeting of the council or the committee, as the case requires, for confirmation.

Voting Requirements: Simple Majority				
Officer's Recommendation:				
That Council receive the Minutes of the Bush Fire Advisory Committee meeting held 26 April 2023.				
Moved:	Seconded:			

Voting Requirements:

Simple Majority

Committee Recommendation:

That Council reappoint the officers appointed in 2022 to their respective offices with the following changes:

Shire of Pingelly: Remove Mike Hudson and add Phil Burgess (Executive Manager

Works)

Chief Bush Fire Control Officer

Rodney Leonard Shaddick

Deputy Chief Bush Fire Control Officers

Sam MacNamara Brodie Cunningham

Fire Control Officers

East Pingelly Brigade Jeffrey Bernard Edwards

Robert John Lee (training required)
Brett Scott Blechynden (training required)

Sam MacNamara

Moorumbine - Rodney Leonard Shaddick

Noonebin Brigade Scott Cunningham

Brodie Cunningham

West Pingelly Brigade Simon Parsons

Anthony Turton Adam Lindsay Watts

Malcolm Leslie Cunningham

Pingelly Central/VFRS Peter Narducci

CESM Jason Carrall

Shire of Pingelly Andrew Dover (CEO)

Phil Burgess (Executive Manager Works)
Sheryl Frances Squiers (Shire Administration)

Fire Weather Officers

Rodney Leonard Shaddick Graeme Alex Watts (TBC) Sam MacNamara

Dual Fire Control Officers

Brookton: Rodney Leonard Shaddick

Sam MacNamara

Jeffrey Bernard Edwards Brodie Cunningham Robert John Lee

Malcolm Leslie Cunningham

Adam Lindsay Watts

Wickepin: Rodney Leonard Shaddick

Brodie Cunningham Robert John Lee Brett Blechynden Sam MacNamara

Cuballing: Rodney Leonard Shaddick

Simon Parsons Anthony Turton Brodie Cunningham Sam MacNamara Brett Blechynden

Corrigin: Rodney Leonard Shaddick

Brodie Cunningham Jeffrey Bernard Edwards

Robert John Lee Sam MacNamara

Wandering: Rodney Leonard Shaddick

Brodie Cunningham Sam MacNamara Simon Parsons Anthony Turton Adam Lindsay Watts

Malcolm Leslie Cunningham

Moved:	Seconded

Voting Requirements: Simple Majority		
Committee Recommendation:		
That the Council adopt the 2022/23 Fire Break Order wording for 2023/24 Fire Break Order as modified to include an additional requirement for a fire unit to be on hand while stubble crunching.		
Moved:	_Seconded	
Voting Requirements: Simple Majority		
Committee Recommendation:		
	n relation to the installation of firebreaks/hazard out to residents in relation to carrying out these	
Moved:	_Seconded	
Voting Requirements: Simple Majority		
Committee Recommendation:		
That Council note all brigade and agency rep	orts.	
Moved:	_Seconded	
Voting Requirements: Simple Majority		
Committee Recommendation:		
That Council create a Policy relating to use o	f brigade units.	
Moved:	_Seconded	

Voting Requirements:

Simple Majority

Committee Recommendation:

That Council advocate that permits to burn are cancelled:

- 1. At Fire Danger Rating of 32 not 24,
- 2. For the period of time that Fire Danger Rating is above the set Fire Danger Rating rather than for the whole 24 hour period and,
- 3. When 10% of the Shire of Pingelly is above the set Fire Danger Rating instead of 10% of the Arthur District as a whole.

Moved:	Seconded

12.2 Reports of Council Delegates on External Committee

•	Central Country Zone of WALGA	Delegate – Shire President Delegate – Deputy PresidentDeputy – Cr Wood
•	Hotham-Dale Regional Road Sub-Group	Delegate – Shire President Deputy – Cr Oliveri
•	Pingelly Recreation & Cultural Centre Board	Member – Deputy President Deputy – Shire President
•	Development Assessment Panel	Delegate – Shire President Delegate – Cr Wood
		Deputy – Oliveri Deputy – Cr Hotham
•	Pingelly Tourism Group	Delegate – Cr Hotham Deputy – Cr Narducci Deputy – Cr Singh
•	Shires of Pingelly and Wandering Joint Local Emergency Management Committee	Delegate – Deputy President Deputy – Shire President
•	Pingelly Youth Network	Delegate – Cr Narducci Deputy – Deputy President
•	Pingelly Somerset Alliance	Delegate – Shire President Deputy – Deputy President
•	Pingelly Early Years Network	Delegate – Deputy President
•	Pingelly Community Wellbeing Plan Working Group	Delegate – Deputy President

13. REPORTS FROM COUNCILLORS

13.1 Cr William Mulroney (President)

APRIL

25th Anzac Day Ceremony and celebrations.

26th President and CEO meeting catchup on Council Business and activities.

29th Hand Over ceremony to Shire of RCR Tender to Pingelly SES, 4-4 Bushfire Truck to East Pingelly Bushfire Brigade by Minister for Emergency Service Mr. Stephen Dawson and Commissioner for DFES Mr. Darren Klemm.

MAY

4th Pingelly Community Plan Workshop, Council Chambers.

9th Pingelly Somerset Alliance May Meeting.

11th President, deputy President and CEO agenda briefing and council update.

17th Ordinary Council meeting for May.

13.2 Memorials

The Chairman to ask Councillors if there are any memorials or commemorations to be noted in the minutes.

14 OFFICE OF THE CHIEF EXECUTIVE OFFICER

14.1 Lease Expressions of Interest - Old Courthouse

File Reference: ADM0034
Location: Not Applicable
Applicant: Not Applicable

Author: Chief Executive Officer

Disclosure of Interest: Nil

Attachments: Draft EOI document

Previous Reference: Nil

Summary

Council is requested to endorse the call for Expressions of Interest for the lease of the Pingelly Old Court House at 15 Parade Street Pingelly.

Background

At its August 2021 Ordinary Meeting, Council agreed to lease the Courthouse to Marcia Devenney to operate a Pingelly Courthouse Cinema. This lease was agreed and signed, but was unfortunately a number of factors prevented the Pingelly Courthouse Cinema from opening. This lease has now expired, and the opportunity has arisen again to seek Expression of Interest. This will enact the vision of activating the Courthouse in the heart of Memorial Park to complement the functions of the park and create mutual activation.

It is recommended that Council seek Expressions of Interest (EOI) for the lease of the building, with a view to considering operators committed to the growth and progression of Pingelly, and who will provide an addition to the visitor experience, while remaining sensitive to the architectural, historical and social importance of the building.

Comment

With the pending completion of the redevelopment of Memorial Park, and the move of the Museum Group to the Town Hall, the Old Courthouse will shortly be vacant and available for lease.

It is recommended Council consider seeking Expressions of Interest from suitably qualified and experienced operators who will value the buildings heritage, and look to engage with visitors to Pingelly. The leased area is anticipated to include the entirety of the building, and could extend to a portion of the grounds if a lessee required an outdoor area. It is expected that by sourcing a commercial tenant for the building, local community benefits may include job creation, increased visitation to the town centre and economic growth.

The key elements of the draft Expression of Interest include:

- The Shire is specifically seeking EOI's from those who can deliver an outcome within the Old Courthouse building that is complementary to the Memorial Park Precinct re-development and aligns with the Shire's vision of increasing tourism visitation and experiences.
- In order to obtain a tenant that is highly advantageous to the area, the Shire of Pingelly is offering the tenancy for the initial 3 years, at the cost of outgoings only. Outgoings (Shire rates, water rates, Emergency Services Levy, building insurance) are anticipated to be approximately \$265 per month.
- It is envisaged that the fixtures within the main courtroom would be predominantly retained.
- Responses to the Expression of Interest are to include:
 - Summary of use
 - Extent to which the use will benefit tourism or activate Memorial Park
 - o Extent to which the use will activate the site
 - Extent to which the use will be complementary to the Memorial Park redevelopment
 - Detail of hours and days of operation that the proposal would typically involve
 - o How many staff (or volunteers) would perform activities as a part of the proposal

- Experience in the proposed activity
- o Preferred timeframe for accessing the building and commencing operations
- Proposed length of lease
- Detail of any changes proposed to the building

A draft Expression of Interest document has been developed (attached), for promotional purposes. Images within this draft will be updated prior to the commencement of advertising, to reflect the current works to the building which are nearing completion.

The approximate timing for this process is:

• 14 June 2023 Expression of Interest close

• 21 June 2023 Council decision

26 June 2023 Successful applicant notified.

Consultation

It is proposed that an Expression of Interest process be undertaken via public notification in local newspapers, on the Shire of Pingelly website and social media for a period of three to four weeks to allow sufficient opportunity for a commercial operator to consider the lease of the facility.

Statutory Environment

Under Section 3.58 of the Local Government Act 1995 (the Act), a disposition of land includes leasing of local government property. If a local government does not dispose of property via a public auction or the public tender method, the proposal must be advertised for public comment – unless the proposal is an 'exempt' disposition.

A disposition of property is exempt from Section 3.58 under Regulation 30, Part 6 Miscellaneous Provisions of the Local Government (Functions and General) Regulations 1996 if the land is to be used for charitable, benevolent, religious, cultural, educational, recreational, sporting or other like purposes.

Policy Implications

Nil

Financial Implications

The successful leasing of the facility will have a minor positive impact on the Shire, as currently, water rates, utilities and insurance are the responsibility of the Shire. This positive impact is estimated to be \$3,000 per year.

Strategic Implications

Goal 1	Economy
Outcome 1.1	The Shire experiences significant new business growth and employment and is known widely as an innovative and collaborative community which is attracting new population and investment.
Strategy 1.1.4	Support business and community tourism promotion initiatives.

Risk Implications

Misk implications	
Risk	Endorsing a tenant without sufficient business experience and / or relevance to the site may resulted in additional periods of the facility being vacant. Existing businesses may resent additional / similar businesses entering into the market.
Risk Rating (Prior to Treatment or Control)	Medium (6)
Principal Risk Theme	Reputational
Risk Action Plan (Controls or Treatment	Further Council decisions following the EOI
Proposed)	process will enable consideration of the risks that
	arise from specific proposals.

Risk Matrix

Consequence		Insignificant	Minor	Moderate	Major	Catastrophic
Likelihood		1	2	3	4	5
Almost Certain	5	Medium (5)	High (10)	High (15)	Extreme (20)	Extreme (25)
Likely	4	Low (4)	Medium (8)	High (12)	High (16)	Extreme (20)
Possible	3	Low (3)	Medium (6)	Medium (9)	High (12)	High (15)
Unlikely	2	Low (2)	Low (4)	Medium (6)	Medium (8)	High (10)
Rare	1	Low (1)	Low (2)	Low (3)	Low (4)	Medium (5)

Vo	tina	Red	wirer	nents:
•	uu	1100	ıuıı Cı	monto.

Simple Majority

Officer's Recommendation:

That Council authorises the call for Expressions of Interest for the lease of the Pingelly Old Court House at 15 Parade Street Pingelly, in accordance with the attached Expression of Interest documentation.

Moved:	_Seconded:





OLD COURTHOUSE

Expression of Interest Lease Opportunity

An exciting future in the Memorial Park Precinct

The Shire of Pingelly is seeking Expressions of Interest for a unique tenancy opportunity.

The Shire is specifically seeking EOI's from those in the arts, culture, tourism or hospitality industries which can deliver an outcome within the Old Courthouse building, that is complementary to the Memorial Park Precinct re-development and aligns with the Shire's vision of increasing tourism visitation and experiences, by transforming Pingelly into a must-visit destination.

The goal of Council is to secure a long-term lease to activate the site.

The tenancy would contribute to and develop the potential of Pingelly, in line with the Strategic Community Plan 2020-2030.

In order to obtain a tenant that is highly advantageous to the area, the Shire of Pingelly is offering the tenancy for the initial 3 years, at the cost of outgoings only. Outgoings (Shire rates, water rates, Emergency Services Levy, building insurance) are anticipated to be approximately \$265 per month. Other costs that should be included when preparing a proposal include (but are not limited to) commercial rubbish and utilities.

Background

Pingelly is approximately 155 km from central Perth, and ideally situated as a day trip destination from the metropolitan area. It is located in the southern Wheatbelt Region, with a population of 1164 (2016 census). The Great Southern Hwy has an estimated traffic volume of 1320 vehicles per day.

The Old Courthouse is a much-loved building within the Memorial Park Precinct, with recent upgrades to both the Courthouse and Park anticipated to combine to become a leading destination in the Region.

The surrounding historical buildings and parkland already host cultural and commercial activities. These include a contemporary art gallery, museum, tourist information space, public event space, small business precinct, and areas for passive recreation.

The Memorial Park Precinct features an all ages children's playground which attracts locals and visitors from across the region. A re-development of the Precinct valued at \$1m, was completed in June 2021.

About the Facility

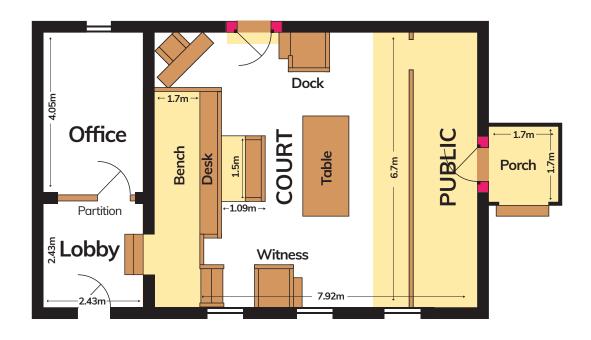
The Old Courthouse is approximately 67sqm and contains 3 rooms being:

- Main Courtroom (52.17sqm) includes bench, dock, and witness stand. Main entry to the building is through this room from the north.
- Office (9.88sqm) previously used as storage space.
- Lobby (4.88sqm) previously used as office space.

It is envisaged that the fixtures within the main courtroom would be predominantly retained.

No kitchen facilities are present within the building, and it is anticipated that the installation of a full commercial kitchen would be challenging.

Accessible toilet facilities are located close-by within Memorial Park, and are likely to meet the needs of the future lessee.





The mix of uses surrounding the Courthouse provides a dynamic environment for visitors and residents.



EOI Requirements

- Detailed proposal including:
 - Summary of use
 - Extent to which the use will benefit tourism
 - Extent to which the use will activate the site
 - Extent to which the use will be complementary to the Memorial Park re-development
- Acknowledgement of the requirement to meet the outgoings
- Detail of hours and days of operation that the proposal would typically involve
- How many staff (or volunteers) would perform activities as a part of the proposal
- Experience in the proposed activity
- Preferred timeframe for accessing the building and commencing operations
- Proposed length of lease
- Detail of any changes proposed to the building

The information submitted to the Shire of Pingelly during the EOI process will remain confidential, however, information will be shared with those staff and Councillors involved in the assessment process. The Shire of Pingelly is under no obligation to continue dealing with one or any of the EOI respondents at any stage in the process. The Shire of Pingelly may elect, at its sole discretion, to pursue another idea or option.

Key Dates

Site Inspection Dates

Please contact admin@pingelly.wa.gov.au to register for the site inspection.

Thursday 1 June 10am

Tuesday 6 June 1pm

Other inspection times can be made by arrangement.

Anticipated Timeline

14 June 2023 Expressions of Interest close

21 June 2023 Council decision

26 June 2023 Successful applicant notified

Administration Office: 17 Queen Street, Pingelly WA 6308 Phone: (08) 9887 1066 Email: admin@pingelly.wa.gov.au pingelly.wa.gov.au



14.2 Submission on State Electoral Boundaries

File Reference: Nil Location: Nil

Applicant: Not applicable

Author: Chief Executive Officer

Disclosure of Interest: Nil

Attachments: Invitation for Feedback on 2023 Distribution of Electoral

Boundaries

Extension of Time for Feedback on 2023 Distribution of Electoral

Boundaries

Submission on Electoral Boundaries

Previous Reference: Nil

Summary

Council is requested to endorse the Shire's submission on the State Electoral Boundaries to the WA Electoral Commission as attached.

Background

The WA Electoral Commission conducts a review of Electoral Boundaries prior to State Elections to ensure equal representation across WA. The Electoral Commissioner has invited feedback from Local Government as part of this process.

In this letter, the Commissioner made the following observation:

Recently the Commissioners released enrolment statistics as at 13 March 2023. These figures will help guide the Commissioners by establishing the average variation from district enrolment. They identify ten current districts outside permissible legislative limits with several more approaching those limits. At a minimum those ten districts will need their boundaries amended but of course those changes may then affect surrounding districts.

The implication from this is that there may be one less 'regional seat' and one more 'metro seat'. This will reduce the regional representation to 15 and increase the metro representation to 44. Feedback was requested by 15 May 2023. As such, the attached submission has been provided to the Electoral Commission following consultation with the Shire President.

Comment

Due to the increasing population of Perth, it is anticipated that there will be increasing metro representation and decreasing regional representation. However, this is not the only factor which should be considered. These other factors include:

- Size of electoral areas;
- Number of individual communities represented;
- Common community interests; and
- Aboriginal representation.

These are considered in the submission attached.

Consultation

Community consultation has not been undertaken to prepare this report and submission.

Statutory Environment

Nil.

Policy Implications

There are no current policies relevant to this matter.

Financial Implications Nil

Strategic Implications

Strategic implications	
Goal 5	Innovation, Leadership and Governance
	The Shire of Pingelly is an innovative, responsive partner to its community, an effective advocate, and a trusted steward of community assets. The organisation achieves good practice in all that it undertakes
Outcome 5.2	The Shire is a successful advocate for resources and facilities which support the vision for the future
Strategy 5.2.1	The Council and community continue to work together to advocate for change

Risk Implications

Risk (if recommendation not supported)	Loss of credibility/trust in the community in not representing and advocating for their interests.
Risk Rating (Prior to Risk Action Plan)	Medium 6
Principal Risk Theme	Reputational
Risk Action Plan (Mitigation Proposed)	Communication with community.

Risk Matrix

Consequence		Insignificant	Minor	Moderate	Major	Catastrophic
Likelihood		1	2	3	4	5
Almost Certain	5	Medium (5)	High (10)	High (15)	Extreme (20)	Extreme (25)
Likely	4	Low (4)	Medium (8)	High (12)	High (16)	Extreme (20)
Possible	3	Low (3)	Medium (6)	Medium (9)	High (12)	High (15)
Unlikely	2	Low (2)	Low (4)	Medium (6)	Medium (8)	High (10)
Rare	1	Low (1)	Low (2)	Low (3)	Low (4)	Medium (5)

Voting Requirements: Simple Majority				
Officer's Recommendation:				
That Council endorse the Shire's submission on the State Electoral Boundaries to the WA Electoral Commission as attached and authorise the Chief Executive Officer to send it to local State representatives.				
Moved:	_Seconded:			



Make a comment on the suggestions received

The first stage of the review of Western Australia's State electoral boundaries is now completed. Initial suggestions provided by organisations and community members are now available for public inspection online at www.boundaries.wa.gov.au.

The independent Western Australian Electoral Distribution Commission is now inviting you to make written comments on the suggestions that have been received. Information about how to lodge a comment is also available on the Boundaries WA website.

As with the initial suggestions, comments may relate to a single electoral district, or respond to suggestions that cover the entire state.

The deadline for written comments on suggestions received is **Monday 15 May 2023** at **5.00 pm**.

After considering all submissions and comments received, the Commissioners will proceed to draft a proposed set of boundaries which will be published for public comment in July 2023.

Robert Kennedy Electoral Commissioner, on behalf of the Electoral Distribution Commissioners Western Australian Electoral Distribution Commission

Level 2, 111 St Georges Terrace, Perth WA 6000 **W** | www.boundaries.wa.gov.au





Call for suggestions about future State electoral boundaries

The Western Australian Electoral Distribution Commission is now seeking suggestions from local governments, local government councillors or senior staff on future electoral boundaries for the State.

Recently the Commissioners released enrolment statistics as at 13 March 2023. These figures will help guide the Commissioners by establishing the average variation from district enrolment. They identify ten current districts outside permissible legislative limits with several more approaching those limits. At a minimum those ten districts will need their boundaries amended but of course those changes may then affect surrounding districts. The statistics and accompanying maps are available at the publications and resources page of the Boundaries WA website.

There is now an opportunity for you personally or your local government to make suggestions about what future boundaries should look like. If you or elected councillors wish to understand what is involved in an electoral distribution and how to make a submission please refer to the <u>Making a Submission</u> page and <u>2023 Review of State Electoral Boundaries Distribution Procedure</u> on the website.

You can make a suggestion about where a boundary should go or even the name of a current or future seat

You have until 5.00 pm, 1 May 2023 to submit your suggestion to the Electoral Distribution Commission. Once suggestions have been collated and published on the Distribution website there will be a 15 day opportunity to read other people's suggestions and make comment on them. You should check the <u>Distribution Timeline</u> for details on further stages.

We look forward to receiving your thoughts on the future electoral boundaries for Western Australia.

Robert Kennedy Electoral Commissioner, on behalf of the Electoral Distribution Commissioners Western Australian Electoral Distribution Commission

Level 2, 111 St Georges Terrace, Perth WA 6000 **W** | www.boundaries.wa.gov.au



Submission to the Electoral Boundaries Review



Overview

The Shire of Pingelly is extremely concerned regarding the proposal to reduce regional representation to the Western Australian Parliament. While the Shire understands that representation is based partially on enrolment statistics, the erosion of regional representation is a loss to the entirety of WA.

While enrolment statistics are an important matrix to consider in this review, it should be tempered by consideration of various other equally important matters. These matters include;

- Size of electoral areas;
- Number of individual communities represented;
- Common community interests; and
- Aboriginal representation.

Population

Enrolment statistics are considered inaccurate due fly in, fly out workers inaccurately recording their residence to be Perth metro area rather than a regional area. This reflects their mindset, but not the reality. This is particularly demonstrated by the number of jobs in the Pilbara/Kimberly regions which far exceeds the number of residents measured by the ABS. There is a lesser, but similar issue for the Wheatbelt with drive in, drive out workers from the Perth metro area. This artificially increases the enrolment statistics of the Perth metro area while simultaneously artificially reducing the regional enrolment statistics.

Size of Electoral Areas

Consideration of the size of electoral areas is highly important as this makes it exponentially more difficult for elected representatives to adequately communicate and be present in their electorate. At times there are 6 - 8 hours drive between towns in some electorates. This means time lost for the currently 16 regional elected representatives in addition to the time lost to commuting to their electorate from the WA Legislative Assembly in Perth. This are real and severe barriers to representation in the regions which are not experienced by the 43 representatives in the Perth Metro area. The Perth Metro area is 6,418km² comparted to the regional areas of 2.640 million km². Metro elected representatives cover 149km² on average, while regional elected representatives averages 165,375km² — or 25 times the size of the Perth Metro Area, 1,075 times the size of their metro colleagues. As a result, it would be irresponsible to reduce representation to the regions. It is recommended that regional representation is increased commensurate with the size of the electoral areas.

Number of Individual Communities

In addition to the size of electoral areas, another factor is the number of individual communities represented. Regional representatives represent numerous individual communities and towns. This is indicated by the fact that there are 30 metro local governments and 107 regional local governments. Many of these have individual communities within them but have been established as they represent distinct districts. Each of these individual communities have diverse needs. Elected representatives must be aware of these needs and balance them with the needs of other communities that they represent. Currently metro elected representatives cover 0.7 of a local government area on average, while regional elected representatives averages 6.7 of a local government area. This increases the difficulty of adequately representing these communities and demonstrates that the regions are underrepresented in the WA Legislative Assembly.

Submission to the Electoral Boundaries Review



Common Community Interests

Any proposal to include peri-urban areas and regional areas together within electoral boundaries reduces the representation of both as they have different and sometimes conflicting community interests. This means that representation will only reflect a portion of the electorate while the remainder is ignored. Given the comparative population density of some of the peri-urban areas, the regional portion of the electoral area will be entirely without representation. This is clearly inappropriate and against the democratic principles that we value so highly. The appropriate course of action at a minimum is to ensure that there is no reduction in the number of seats that genuinely represent regional Western Australians.

Aboriginal Representation

There are approximately 89,000 Aboriginal Australians that live in Western Australia. Approximately 42,000 of these live in the Perth metro area. The remainder (47,000) live in regional Western Australia. (Note that it is understood that Aboriginal people are undercounted in the Census data, particularly in regional areas.) This means that the ratio of representation for Aboriginal Western Australians in the Perth metro area is 977 Aboriginal people for each elected representative while in regional WA it is 2,938 Aboriginal people for each elected representative. At a time when there is a national conversation relating to hearing and listening to Aboriginal people, it is clearly unacceptable to reduce their participation to the WA Legislative Assembly. To do so would undermine the efforts of countless people at all levels to bring justice and equality to our First Nations Peoples and would perpetuate systemic racism in our country.

Extract from Pathways To Justice—Inquiry Into The Incarceration Rate Of Aboriginal And Torres Strait Islander Peoples (ALRC Report 133)

In 1991, the Royal Commission into Aboriginal Deaths in Custody (RCIADIC) found that the Aboriginal population was grossly over-represented in custody. It noted that 'Aboriginal people are in gross disproportionate numbers, compared with non-Aboriginal people, in both police and prison custody and it is this fact that provides the immediate explanation for the disturbing number of Aboriginal deaths in custody'.

The RCIADIC looked at indicators of disadvantage that contributed to this disproportionate representation, including that 'Aboriginal people were dispossessed of their land without benefit of treaty, agreement or compensation'.

Other indicators identified by the RCIADIC were

the economic position of Aboriginal people, the health situation, their housing requirements, their access or non-access to an economic base including land and employment, their situation in relation to education; the part played by alcohol and other drugs—and its effects.

Over the 26 years since the RCIADIC, multiple resources have been dedicated to remedying the factors identified by the RCIADIC and to reducing the disproportionate incarceration of Aboriginal and Torres Strait Islander peoples.

However, in 2016, Aboriginal and Torres Strait Islander people were 12.5 times more likely to be in prison than non-Indigenous people, and Aboriginal and Torres Strait Islander women were 21.2 times more likely to be in prison than non-Indigenous women.

Submission to the Electoral Boundaries Review



To tackle the economic disadvantage, health care, housing, education and access to land and employment, Aboriginal people need more representation in WA Legislative Assembly and not less. The majority of Aboriginal people live in regional WA. Reducing representation in regional WA reduces the voice Aboriginal people and is a step in the wrong direction.

Many of the issues facing Aboriginal people (as listed above) are issues also faced in regional communities but to lesser extent. It is essential that the Electoral Commission retains (at a minimum) or increases regional representation, to advocate for economic development, health care, housing, education and access to land and employment in regional communities, where Aboriginal people live. Electoral Commission has an opportunity to made a substantial difference where it is most needed.

Conclusion

There are many factors that must be considered when reviewing electoral boundaries. While weight should be given to enrolment statistics, consideration of the size of electoral areas; the number of individual communities represented; common community interests; and Aboriginal representation. These factors outweigh any disparity in the ratio of enrolled voters to elected representatives. As a result, the 16 'regional seats' should remain or be increased to ensure equity.

If current districts are outside the permissible legislative limits for enrolment, and this cannot be rectified by amending boundaries to retain regional representation at current levels, it is suggested that the appropriate action is to report this matter the WA Legislative Assembly for a correction to be made to the legislative limits.

Signed for the Shire of Pingelly and on behalf of the residents of Pingelly:

Mr. Andrew Dover Chief Executive Officer 12 May 2023 Mr. William Mulroney ESM **Shire President** 12 May 2023

15. DIRECTORATE OF CORPORATE AND COMMUNITY SERVICES

15.1 Monthly Statement of Financial Activity – April 2023

File Reference: ADM0075
Location: Not Applicable
Applicant: Not Applicable

Author: Executive Manager Corporate Services

Disclosure of Interest: Nil

Attachments: Monthly Statements of Financial Activity for the period 1 April 2023

to 30 April 2023

Previous Reference: Nil

Summary

In Accordance with the *Local Government Act 1995* Section 5.25 (1) and *Local Government (Financial Management) Regulations 1996*, Monthly Financial Statements are required to be presented to Council, in order to ensure that income and expenditure is in keeping with budget forecasts.

The Monthly Statements of Financial Activity for the month of April 2023 are attached for Council consideration and adoption. This report incorporates Australian Accounting Standards Board (AASB) requirements effective from 1 July 2019. AASB 15 Revenue from Contracts with Customers (IFRS 15), AASB 1058 Income for Not-for Profit Entities, AASB 16 Lease replaces AASB 117 (IFRS 16).

Background

In order to prepare the monthly statements, the following reconciliations have been completed and verified:

- Reconciliation of assets, payroll and taxation services;
- Reconciliation of all Shire's bank accounts, including term deposits;
- Reconciliation of rates, including outstanding debtors;
- · Reconciliation of sundry creditors and debtors;

Comment

The Monthly Financial reports have been prepared in accordance with statutory requirements and provides council with their financial position as at 30 April 2023. They incorporate the Budget Review adopted by Council on 15 February 2023.

Consultation

Nil

Statutory Environment

Local Government Act 1995:

Local Government (Financial Management) Regulations 1996

Section 34: Financial Reports to be Prepared

- (1) A local government is to prepare each month a statement of financial activity reporting on the sources and applications of funds, as set out in the annual budget under regulation 22(1)(d), for that month in the following detail -
 - (a) Annual budget estimates, taking into account any expenditure incurred for an additional purpose under section 6.8(1) (b) or (c);
 - (b) Budget estimates to the end of the month to which the statement relates;
 - (c) Actual amounts of expenditure, revenue and income to the end of the month to which the statement relates;
 - (d) Material variances between the comparable amounts referred to in paragraphs (b) and (c); and

- (e) The net current assets at the end of the month to which the statement relates.
- (2) Each statement of financial activity is to be accompanied by documents containing -
 - (a) An explanation of the composition of the net current assets of the month to which the statement relates, less committed assets and restricted assets;
 - (b) An explanation of each of the material variances referred to in sub regulation (1) (d); and
 - (c) Such other supporting information as is considered relevant by the local government.
- (3) The information in a statement of financial activity is shown according to nature and type classification.
- (4) A statement of financial activity, and the accompanying documents referred to in sub regulation (2), is to be -
 - (a) Presented to the council -
 - (i) At the next ordinary meeting of the council following the end of the month to which the statement relates; or
 - (ii) if the statement is not prepared in time to present it to the meeting referred to in subparagraph (i), to the next ordinary meeting of the council after that meeting; and
 - (b) Recorded in the minutes of the meeting at which it is presented.
- (5) Each financial year, a local government is to adopt a percentage or value, calculated in accordance with AAS 5, to be used in statements of financial activity for reporting material variances.

Policy Implications

There are no policy implications.

Financial Implications

There are no significant trends or issues to be reported. The report and Officer recommendation is consistent with Council's adopted Budget 2022/23 and budget review.

Strategic Implications

Goal 5	Innovation Leadership and Governance
Outcome 5.6	Financial systems are effectively managed
Strategy 5.6.1	Financial management and reporting systems are able to deliver on all administrative and management functions (including reporting) and long-term financial planning requirements

Risk Implications

Risk	Failure to monitor the Shire's ongoing financial performance would increase the risk of a negative impact on the Shire's financial position. As the monthly report is a legislative requirement, noncompliance may result in a qualified audit.
Risk Rating (Prior to Treatment or Control)	Low (2)
Principal Risk Theme	Reputational / Legislative
Risk Action Plan (Controls or Treatment	Nil
Proposed)	

Risk Matrix

I CIOIC INICION						
Consequence		Insignificant	Minor	Moderate	Major	Catastrophic
Likelihood		1	2	3	4	5
Almost Certain	5	Medium (5)	High (10)	High (15)	Extreme (20)	Extreme (25)
Likely	4	Low (4)	Medium (8)	High (12)	High (16)	Extreme (20)
Possible	3	Low (3)	Medium (6)	Medium (9)	High (12)	High (15)
Unlikely	2	Low (2)	Low (4)	Medium (6)	Medium (8)	High (10)
Rare	1	Low (1)	Low (2)	Low (3)	Low (4)	Medium (5)

Voting Requirements: Simple Majority	
Recommendation:	
That with respect to the Month 30 April 2023 be accepted and	nly Statements of Financial Activity for the month ending material variances be noted.
Moved:	Seconded:



SHIRE OF PINGELLY MONTHLY STATEMENT OF FINANCIAL ACTIVITY FOR THE PERIOD 1 APRIL 2023 TO 30 APRIL 2023

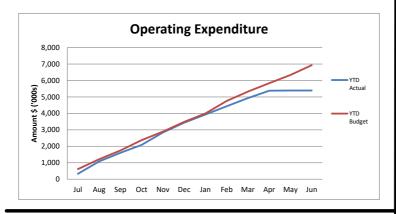
TABLE OF CONTENTS

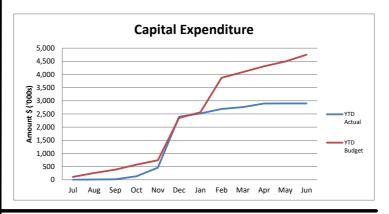
Graphical Analysis Statement of Financial Activity by Nature & Type Report on Significant Variances

Notes to and Forming Part of the Statement

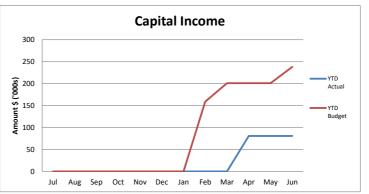
- 1 Acquisition of Assets
- 2 Disposal of Assets
- 3 Information on Borrowings
- 4 Reserves
- 5 Net Current Assets
- 6 Rating Information
- 7 Operating Statement
- 8 Statement of Financial Position
- 10 Financial Ratios
- 11 Restricted Funds Summary

Income and Expenditure Graphs to 30 April 2023



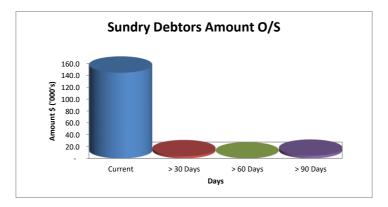




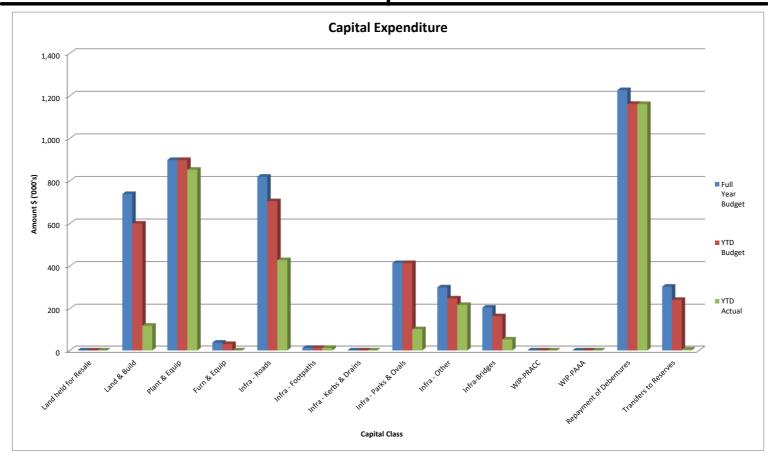


This is adjusted in line with accounting standards to capital grants expenditure To date no transfers have been made from reserves

Other Graphs to 30 April 2023







SHIRE OF PINGELLY

STATEMENT OF FINANCIAL ACTIVITY

FOR THE PERIOD 1 APRIL 2023 TO 30 APRIL 2023

Sevenues/Sources Cates Cates	Operating	NOTE	2022/23 Adopted Budget	2022/23 Revised Budget	April 2023 YTD Budget	April 2023 Actual	Variances Actuals to Budget	Actual Budget to Y-T-D
Seales			\$	\$	\$	\$	\$	
Processing grants, subsides and contributions 881,786 792,986 792,471 564,886 (207,786) 2-274,	Revenues/Sources Rates		235	235	235	0	(235)	-100%
Sees and charges 384,449 345,679 320,337 310,680 (9,688) 395, other revenue 118,762 137,668 107,711 143,943 35,232 359, other revenue 118,762 137,668 107,711 143,943 35,232 359, other revenue 118,762 37,368 107,711 143,943 35,232 359, other revenue 118,762,750 315,048 107,711 143,943 35,232 359, other revenue 118,762,750 315,048 32,232 359, other revenue 118,762,750 315,048 35,230 315,048 32,232 359, other revenue 118,762,750 315,048 35,230 35,048 35,048	raio		200	200	200	J	(200)	10070
Interest examing	Operating grants, subsidies and contributions		·		·	·		
18,762 137,668 107,711 146,943 38,232 39% 1394,972 147,974,99 147	•		·		•	·		
Expenses/(Applications) Finilelyses costs (1,788,275) Finilelyses costs (1,774,281) Finilelyses (1,774,281) Finilelyses	Interest earnings		34,740	42,640	35,708	41,725	-	
	Other revenue		118,762	137,658	107,711	145,943	38,232	35%
Employee costs 1,789,205 1,980,805 1,500,888 59,162 45, 48, 48, 48, 48, 49, 49, 49, 49, 49, 49, 49, 49, 49, 49		•	1,394,972	1,319,498	1,232,462	1,059,023	(173,439)	-14%
Alsefreida & Contractes 1,876,875 (1,774,311) (1,477,745) (1,112,387) 366,366 25%			(4.700.005)	(4.040.700)	(4.550.050)	(4.500.000)	50.400	407
Julily Changes			, , , , , , , , , , , , , , , , , , , ,		, , , , , , , , , , , , , , , , , , , ,		,	
neurance charges (200,088) (211,627) (214,0309) (217,455) (3,146) (48,190) (47,495) (229,394) (229,367) (23,357) (33,356) (39,716	Materials & Contracts		(1,876,875)	(1,774,311)	(1,477,743)	(1,112,387)	365,356	
Interest Expense persociation of Non current Assets (10.3.35) persociation of Non current Assets (10.3.45) persociation of Non current Assets (10.5.44) perso	Utility charges		(166,869)	(165,862)	(138,408)	(134,888)	3,520	3%
Depreciation of Non current Assets (2,574,810) (2,674,785) (2,253,294) (2,29,867) (2,35,377) (5,34,409) (2,35,377) (5,34,409) (2,32,885,409) (2,34,409) (2,32,885,409) (2,34,409) (2,32,885,409) (2,34,409) (2,32,885,409) (2,34,409)	Insurance charges		(203,088)	(211,627)	(214,309)	(217,455)	(3,146)	-1%
2016 2016	Interest Expense		(103,355)	(103,355)	(59,716)	(87,906)	(28,190)	-47%
2016 2016	•		, , ,		,	, , ,	, , ,	1%
Capital Grants	•		, , , , , , , , , , , , , , , , , , , ,		, , , ,	, , , ,		
Capital Grants 2,885,480 3,446,477 2,995,688 1,121,486 (1,447,202) 49% 2,000		•						
Froit on asset disposal (5,000) (53,260) (53,260) (24,430) (0 54) (24,430) (0 54) (24,430) (0 54) (24,430) (0 6) (35,260) (35,260) (35,260) (24,430) (0 6) (36,260) (Canital Grants		, , , , , , , , , , , , , , , , , , , ,		, , , , , , , , , , , , , , , , , , , ,	, , , ,	,	
				3,440,417			(1,447,202)	
Sain on Fair valuation through P&L O O O O O O O O O O O O O	·		•	(50,000)	•	· ·	0	
Net Opportaing Result C2,544,196 C2,163,444 C3,163,444 C3,789,465 C3,789,465 C3,588 C70% C4,789,765 C3,789,765 C3,789,789,789,789,789,789,789,789,789,789			(5,000)	(53,260)	(53,260)	(24,430)	0	
Value Valu	•		0	0	0	0	0	
Maissments for Non-Cash Revenue and Expenditure Sevenue and Expe	Loss on Fair valuation through P&L		0	0	0	0	0	0%
Revenue and Expenditure	Net Operating Result		(2,544,196)	(2,163,444)	(1,644,507)	(2,789,465)	255,888	70%
Revenue and Expenditure	Adjustments for Non-Cash							
ProfityILoss on Asset Disposals 2 5,000 53,260 53,260 6,804 (46,356) 87% obverned in Defore Pensioner Rates/ESL 0 0 0 0 0 0 0 0 0 0 0 0 0 0 0 0 0 0 0								
Advancement in Deferred Pensioner Rates/ESL 0 0 0 0 0 0 0 0 0		2	5.000	53,260	53.260	6.904	(46.356)	87%
Advancement in Employee Benefit Provisions 0 0 0 0 0 0 0 0 0		_		0		0,001	(10,000)	
dovement in LG House Trust-Non Cash 0			_	0	_	0	0	
Changes in Accounting Policy √ounding √ound	• •		0	0	0	0	0	
Adjustments in Fixed Assets 0 0 0 0 0 0 0 0 0 0 0 0 0 0 0 0 0 0 0			0	0	0	0	0	
Counting Counting Coperacision on Assets Coperacision on Coperacision on Assets Coperacision on Coperacision Coperacisio			0	0	0	0	0	
Pepreciation on Assets 2,574,810 2,674,795 2,253,294 2,229,657 (23,637) 1% 2,224 2,229,657 (23,637) 1% 2,224 2,229,657 (23,637) 1% 2,224 2,229,657 (23,637) 1% 2,224 2,229,657 (23,637) 1% 2,224 2,229,657 (23,637) 1% 2,224 2,229,657 (23,637) 1% 2,224 2,229,657 (23,637) 1% 2,229,657 (23,637) 1,229,657 (23,637) 1,229,657 (23,637) 1,229,657 (23,637) 1,229,657 (23,637) 1,229,657 (23,637) 1,229,657 (23,637) 1,229,657 (23,637) 1,229,657 (23,637) 1,224,657 (23,637) 1,224,657 (23,637) 1,224,657 (23,637) 1,224,657 (23,637) 1,224,657 (23,637) 1,224,657 (23,637) 1,224,657 (23,637) 1,224,657 (23,637) 1,224,657 (23,637) 1,224,657 (23,637) 1,224,657 (23,637) 1,224,657 (23,637) 1,224,657 (23,637) 1,224,657 (23,637) 1,224,657 (23,637) 1,224,657 (23,637) (23,637) (23,637) (23,637) (23,637) (23,637) (23,637)	•		0	0	0	0	0	
Capital Revenue and (Exponditure) Capital Revenue and (Expondi	Rounding		0	0	0	0	0	
Purchase of Hard and Buildings 1 (803,782) (738,782) (599,636) (118,089) 481,547 80% obruchase of Furniture & Equipment 1 (37,150) (37,150) (30,950) 0 30,950 100% obruchase of Right of Use Asset - Furniture & Equipment 1 0 0 0 0 0 0 0 0 0 0 0 0 0 0 0 0 0 0	Depreciation on Assets		2,574,810	2,674,795	2,253,294	2,229,657	(23,637)	1%
Purchase of Land and Buildings 1 (803,782) (738,782) (599,636) (118,089) 481,547 80% o'urchase of Right of Use Asset - Furniture & Equipment 1 0 0 0 0 0 0 0 0 0 0 0 0 0 0 0 0 0 0	Capital Revenue and (Expenditure)							
Purchase of Furniture & Equipment 1 (37,150) (37,150) (30,950) 0 30,950 100% Purchase of Right of Use Asset - Furniture & 1 0 0 0 0 0 0 0 0 0 0 0 0 0 0 0 0 0 0	Purchase Land Held for Resale	1	0	0	0	0	0	0%
Purchase of Right of Use Asset - Furniture & Equipment 1 0 0 0 0 0 0 0 0 0 0 0 0 0 0 0 0 0 0	Purchase of Land and Buildings	1	(803,782)	(738,782)	(599,636)	(118,089)	481,547	80%
Purchase of Right of Use Asset - Furniture & Equipment 1 0 0 0 0 0 0 0 0 0 0 0 0 0 0 0 0 0 0	Purchase of Furniture & Equipment	1	(37,150)	(37,150)	(30,950)	Ó	30,950	100%
Equipment 1	• •		(- , ,	(- ,)	(,,		,	
Purchase of Right of Use Asset - Plant & Equipment 1 0 0 0 0 0 0 0 0 0 0 0 0 0 0 0 0 0 0		1	0	0	0	0	0	0%
Purchase of Right of Use Asset - Buildings 1 (385,300) (898,545) (898,545) (852,649) 45,896 5% 670 0 0 0 0 0 0 0 0 0 0 0 0 0 0 0 0 0 0		1	n	0	0	0	0	
Purchase of Plant & Equipment 1 (385,300) Purchase of MIP - PP & E 1 0 0 0 0 0 0 0 0 0 0 0 0 0 0 0 0 0 0		1	0	0	0	0	0	
Purchase of WIP - PP & E		1	(20E 200)	(909 545)	(000 E4E)	(952.640)	4E 906	
Purchase of Infrastructure Assets - Roads 1 (827,344) (819,941) (704,954) (428,015) 276,939 39% Purchase of Infrastructure Assets - Footpaths 1 (12,244) (12,244) (12,244) (12,240) (12,326) (86) -1% Purchase of Infrastructure Assets - Kerbs & Drains 1 0 0 0 0 0 0 0 0 0 0 0 0 0 0 0 0 0 0		1		(090,045)	· <u>·</u>	(052,049)		
Purchase of Infrastructure Assets - Footpaths 1 (12,244) (12,244) (12,244) (12,240) (12,326) (86) -1% Purchase of Infrastructure Assets - Kerbs & Drains 1 0 0 0 0 0 0 0 0 0 0 0 0 0 0 0 0 0 0		1	•	(0.4.0.6.4.4)	· ·	(422.24.7)	•	
Purchase of Infrastructure Assets - Kerbs & Drains 1		1	,	, , ,	,			
Purchase of Infrastructure Assets - Parks & Ovals 1 (414,194) (414,194) (414,194) (414,190) (101,677) 312,513 75% Purchase of Infrastructure Assets - Bridges 1 (204,650) (204,650) (163,712) (52,338) 111,374 68% of Purchase of Infrastructure Assets - Other 1 (302,000) (300,000) (248,000) (217,553) 30,447 12% of Ovarchase of WIP Recreation and Culture 1 0 0 0 0 0 0 0 0 0 0 0 0 0 0 0 0 0 0	·	1	·	(12,244)	·	(12,326)	· · ·	
Purchase of Infrastructure Assets - Bridges 1 (204,650) (204,650) (163,712) (52,338) 111,374 68% Purchase of Infrastructure Assets - Other 1 (320,000) (300,000) (248,000) (217,553) 30,447 12% Purchase of WIP Recreation and Culture 1 0 0 0 0 0 0 0 0 0 0 0 0 0 0 0 0 0 0	Purchase of Infrastructure Assets - Kerbs & Drains	1	•	0	· ·	0	ū	
Purchase of Infrastructure Assets - Other 1 (320,000) (300,000) (248,000) (217,553) 30,447 12% Purchase of WIP Recreation and Culture 1 0 0 0 0 0 0 0 0 0 0 0 0 0 0 0 0 0 0	Purchase of Infrastructure Assets - Parks & Ovals	1	(414,194)	(414,194)	,	(101,677)		
Purchase of Infrastructure Assets - Other 1 (320,000) (300,000) (248,000) (217,553) 30,447 12% Purchase of WIP Recreation and Culture 1 0 0 0 0 0 0 0 0 0 0 0 0 0 0 0 0 0 0	Purchase of Infrastructure Assets - Bridges	1	(204,650)	(204,650)	(163,712)	(52,338)	111,374	68%
Purchase of WIP Recreation and Culture 1 0 0 0 0 0 0 0 0 0 0 0 0 0 0 0 0 0 0	Purchase of Infrastructure Assets - Other	1	, , ,	,	,	, , ,		12%
Purchase of WIP Aged Accommodation 1 0 0 0 0 0 0 0 0 0 0 0 0 0 0 0 0 0 0	Purchase of WIP Recreation and Culture	1	0	0	0	0		
Proceeds from Disposal of Assets 2 12,000 42,000 12,000 80,817 68,817 573% Repayment of Debentures 3 (1,226,872) (1,226,872) (1,162,187) (1,161,459) 728 0% Proceeds from New Debentures 3 0 0 0 0 0 0 0 0 0 0 0 0 0 0 0 0 0 0		1	n	0	0	0	n	
Repayment of Debentures 3 (1,226,872) (1,226,872) (1,162,187) (1,161,459) 728 0% Proceeds from New Debentures 3 0 0 0 0 0 0 0 0 0 0 0 0 0 0 0 0 0 0		2	•	42 000	12 000	80.817	O .	
Proceeds from New Debentures 3 0 0 0 0 0 0 0 0 0 0 0 0 0 0 0 0 0 0	·	2						
Proceeds from new Lease Liabilities 3 0 0 0 0 0 0 0 0 0 0 0 0 0 0 0 0 0 0		3	`	(1,220,072)	(1,102,107)	(1,101,459)	120	
Repayment of Leases 3		3	•	0	0	0	0	
Advances to Community Groups Advances to Community Groups O O O O O O O O O O O O O		-	•	(407.070)	(05.000)	(22, 12.1)	0	
Self-Supporting Loan Principal Income	• •	3	(107,879)	(107,879)	(95,096)	(92,431)	2,665	
Transfer from Restricted Asset -Unspent Loans 0 </td <td>Advances to Community Groups</td> <td></td> <td>•</td> <td>0</td> <td>0</td> <td>0</td> <td>•</td> <td></td>	Advances to Community Groups		•	0	0	0	•	
Transfer from Restricted Asset -Unspent Loans 0 </td <td>Self-Supporting Loan Principal Income</td> <td></td> <td>19,920</td> <td>19,920</td> <td>9,960</td> <td>9,802</td> <td>(158)</td> <td>-2%</td>	Self-Supporting Loan Principal Income		19,920	19,920	9,960	9,802	(158)	-2%
Fransfers to Restricted Assets (Reserves) 4 (303,195) (303,195) (241,179) (4,612) 236,567 98% Fransfers from Restricted Asset (Reserves) 4 161,150 196,150 159,000 0 (159,000) -100% Fransfers to Restricted Assets (Other) 0	Transfer from Restricted Asset -Unspent Loans			0	0	0	, ,	0%
Transfers from Restricted Asset (Reserves) 4 161,150 196,150 159,000 0 (159,000) -100% Transfers to Restricted Assets (Other) 0	Transfers to Restricted Assets (Reserves)	4	(303,195)	(303,195)	(241,179)	(4.612)	236,567	
Transfers to Restricted Assets (Other) 0	· · · · · · · · · · · · · · · · · · ·	4	,	,	,	(., 0 . 2)		
Transfers from Restricted Asset (Other) 0 0 0 0 0 0 0 0% Net Current Assets July 1 B/Fwd 5 2,084,157 1,743,397 1,743,396 1,743,396 (340,761) 0% Net Current Assets - Unspent Grants 0 0 0 0 0 0% Net Current Assets Year to Date 5 0 (167,607) 345,256 570,106 224,850 -65%	· · · · · · · · · · · · · · · · · · ·	•		. 55, 100	n	0	(.55,555) N	
Net Current Assets - Unspent Grants 0 0 0 0 0 0 0 0 0 0 0 0 0 0 0 0 0 0 0	Transfers from Restricted Asset (Other)		0	0	0	0	0	
Net Current Assets - Unspent Grants 0 0 0 0 0 0 0 0 0 0 0 0 0 0 0 0 0 0 0	Net Current Assets July 1 B/Fwd	5	2,084,157	1,743,397	1,743,396	1,743,396	(340,761)	0%
Net Current Assets Year to Date 5 0	Net Current Assets - Unspent Grants							
	Net Current Assets Year to Date	5		-				
Amount Raised from Rates (2.329.767) (2.329.767) (2.329.767) (2.330.143) (376)		•		(, , , , , , ,)		2,120		
(=,==,, ,=,====================	Amount Raised from Rates		(2,329,767)	(2,329,767)	(2,329,767)	(2,330,143)	(376)	0%

This statement is to be read in conjunction with the accompanying notes.

1. Please note that the rates were raised in August but this schedule is not date sensitive

Material Variances Symbol

Above Budget Expectations Below Budget Expectations

Greater than 10% and \$5,000 Less than 10% and \$5,000



FOR THE PERIOD 1 APRIL 2023 TO 30 APRIL 2023 port on Significant variances Greater than 10% and \$5,000

The material variance thresholds are adopted annually by Council as an indicator of whether the actual expenditure or revenue varies from the year to date. The material variance adopted by Council for the current year is an Actual Variance exceeding 10% and a value greater than \$5,000. Items in bold are additions not previously included in reporting

NATURE AND TYPE VARIATIONS

REPORTABLE OPERATING REVENUE VARIATIONS	1		
Operating Grants & Subsidies		(207,785)	-27% ▼
FAGS Grant are under budget ytd (profile timing)	(104,881)	, , ,	
ESL BFB & SES under budget ytd (profile timing), Fire Mitigation 21/22 Adjustment on acquittal	(41,127)		
Small Grants AASB 15 accounting standard, Seniors week (Timing)	(63,575)		
Interest Earnings		6,017	17% ▲
Term Deposit Interest received	(6,323)	-,-	
Other Revenue		38,232	35% ▲
Workers compensation, Insurance Claims, Training reimbursements were higher than budgeted less AASB 15			
capital grant reimbursements			
Capital Grants (Non Operating)		(1,447,202)	49% ▼
DFES Fire shed AASB1058, LRCI, Water Supply, Roads to Recovery, Town Hall (Election Promise)LRCI,			
Mainroads and Department of Transport Grants			
REPORTABLE OPERATING EXPENSE VARIATIONS			
Materials and Contracts	•	365,356	25% ▼
Fuels & oils, and parts and repairs offset by mechanic capital work	(11,257)		
Council Plans	16,912		
Consultants SES	23,530 16,347		
SES emergency training	14,496		
Contract Health	7,171		
Small Grants & Celebrations	31,662		
Parks and gardens	11,551		
Swimming Pool contract management	16,070		
Rural Road maintenance & bridges	93,434		
Area Promotion	37,740		
Community grants programs	30,495		
Plant recovery - greater than budgeted but the actual amount recovered is in line with current expenditure	90,382		
Interest Expense		(28,190)	-47% ▲
WATC Interest accrued monthly budgeted as payments occur		(20,100)	11 70 =
Other Expenditure		8,988	11% ▼
Community Grants Expenditure	8,035		
DEDODTABLE CABITAL EVDENDITUDE VADIATIONS	ı		
REPORTABLE CAPITAL EXPENDITURE VARIATIONS Purchase of Land & Buildings		481 547	80% ▼
REPORTABLE CAPITAL EXPENDITURE VARIATIONS Purchase of Land & Buildings	l	481,547	80% ▼
Purchase of Land & Buildings	4 339	481,547	80% ▼
Purchase of Land & Buildings Building capex - Sulkies and buggies (profile timing)	4,339 33,630	481,547	80% ▼
Purchase of Land & Buildings		481,547	80% ▼
Purchase of Land & Buildings Building capex - Sulkies and buggies (profile timing) Building capex - PRACC Carpark & Drainage (profile timing)	33,630	481,547	80% ▼
Purchase of Land & Buildings Building capex - Sulkies and buggies (profile timing) Building capex - PRACC Carpark & Drainage (profile timing) Building capex - Fire Shed Schedule 5	33,630 326,947	481,547	80% ▼
Purchase of Land & Buildings Building capex - Sulkies and buggies (profile timing) Building capex - PRACC Carpark & Drainage (profile timing) Building capex - Fire Shed Schedule 5 Building capex - Caravan Park Improvements	33,630 326,947 49,998	481,547	80% ▼
Purchase of Land & Buildings Building capex - Sulkies and buggies (profile timing) Building capex - PRACC Carpark & Drainage (profile timing) Building capex - Fire Shed Schedule 5 Building capex - Caravan Park Improvements Building Capex - Childcare centre Building Capex - Town Hall Election Promise	33,630 326,947 49,998 41,633		
Purchase of Land & Buildings Building capex - Sulkies and buggies (profile timing) Building capex - PRACC Carpark & Drainage (profile timing) Building capex - Fire Shed Schedule 5 Building capex - Caravan Park Improvements Building Capex - Childcare centre Building Capex - Town Hall Election Promise Purchase of Furniture & Equipment	33,630 326,947 49,998 41,633	481,547 30,950	
Purchase of Land & Buildings Building capex - Sulkies and buggies (profile timing) Building capex - PRACC Carpark & Drainage (profile timing) Building capex - Fire Shed Schedule 5 Building capex - Caravan Park Improvements Building Capex - Childcare centre Building Capex - Town Hall Election Promise	33,630 326,947 49,998 41,633		
Purchase of Land & Buildings Building capex - Sulkies and buggies (profile timing) Building capex - PRACC Carpark & Drainage (profile timing) Building capex - Fire Shed Schedule 5 Building capex - Caravan Park Improvements Building Capex - Childcare centre Building Capex - Town Hall Election Promise Purchase of Furniture & Equipment No purchases made to date.	33,630 326,947 49,998 41,633	30,950	100% ▼
Purchase of Land & Buildings Building capex - Sulkies and buggies (profile timing) Building capex - PRACC Carpark & Drainage (profile timing) Building capex - Fire Shed Schedule 5 Building capex - Caravan Park Improvements Building Capex - Childcare centre Building Capex - Town Hall Election Promise Purchase of Furniture & Equipment No purchases made to date. Purchase of Road Infrastructure Assets	33,630 326,947 49,998 41,633		
Purchase of Land & Buildings Building capex - Sulkies and buggies (profile timing) Building capex - PRACC Carpark & Drainage (profile timing) Building capex - Fire Shed Schedule 5 Building capex - Caravan Park Improvements Building Capex - Childcare centre Building Capex - Town Hall Election Promise Purchase of Furniture & Equipment No purchases made to date.	33,630 326,947 49,998 41,633	30,950	100% ▼
Purchase of Land & Buildings Building capex - Sulkies and buggies (profile timing) Building capex - PRACC Carpark & Drainage (profile timing) Building capex - Fire Shed Schedule 5 Building capex - Caravan Park Improvements Building Capex - Childcare centre Building Capex - Town Hall Election Promise Purchase of Furniture & Equipment No purchases made to date. Purchase of Road Infrastructure Assets	33,630 326,947 49,998 41,633	30,950	100% ▼
Purchase of Land & Buildings Building capex - Sulkies and buggies (profile timing) Building capex - PRACC Carpark & Drainage (profile timing) Building capex - Fire Shed Schedule 5 Building capex - Caravan Park Improvements Building Capex - Childcare centre Building Capex - Town Hall Election Promise Purchase of Furniture & Equipment No purchases made to date. Purchase of Road Infrastructure Assets	33,630 326,947 49,998 41,633	30,950	100% ▼
Purchase of Land & Buildings Building capex - Sulkies and buggies (profile timing) Building capex - PRACC Carpark & Drainage (profile timing) Building capex - Fire Shed Schedule 5 Building capex - Caravan Park Improvements Building Capex - Childcare centre Building Capex - Town Hall Election Promise Purchase of Furniture & Equipment No purchases made to date. Purchase of Road Infrastructure Assets Roads program work in progress (profile timing)	33,630 326,947 49,998 41,633	30,950 276,939	100% ▼
Purchase of Land & Buildings Building capex - Sulkies and buggies (profile timing) Building capex - PRACC Carpark & Drainage (profile timing) Building capex - Fire Shed Schedule 5 Building capex - Caravan Park Improvements Building Capex - Childcare centre Building Capex - Town Hall Election Promise Purchase of Furniture & Equipment No purchases made to date. Purchase of Road Infrastructure Assets Roads program work in progress (profile timing) Purchase of Infrastructure Assets - Parks & Ovals The variance of park capital expenditure relates to the Youth Park, Pocket park and solar lighting yet to start Parks capex - Youth Park	33,630 326,947 49,998 41,633	30,950 276,939	100% ▼
Purchase of Land & Buildings Building capex - Sulkies and buggies (profile timing) Building capex - PRACC Carpark & Drainage (profile timing) Building capex - Fire Shed Schedule 5 Building capex - Caravan Park Improvements Building Capex - Childcare centre Building Capex - Town Hall Election Promise Purchase of Furniture & Equipment No purchases made to date. Purchase of Road Infrastructure Assets Roads program work in progress (profile timing) Purchase of Infrastructure Assets - Parks & Ovals The variance of park capital expenditure relates to the Youth Park, Pocket park and solar lighting yet to start Parks capex - Youth Park Park capex - Pingelly Pocket Park	33,630 326,947 49,998 41,633 25,000 250,194 23,288	30,950 276,939	100% ▼
Purchase of Land & Buildings Building capex - Sulkies and buggies (profile timing) Building capex - PRACC Carpark & Drainage (profile timing) Building capex - Fire Shed Schedule 5 Building capex - Caravan Park Improvements Building Capex - Childcare centre Building Capex - Town Hall Election Promise Purchase of Furniture & Equipment No purchases made to date. Purchase of Road Infrastructure Assets Roads program work in progress (profile timing) Purchase of Infrastructure Assets - Parks & Ovals The variance of park capital expenditure relates to the Youth Park, Pocket park and solar lighting yet to start Parks capex - Youth Park Park capex - Fingelly Pocket Park Park capex - Solar Lighting	33,630 326,947 49,998 41,633 25,000 250,194 23,288 4,998	30,950 276,939	100% ▼
Purchase of Land & Buildings Building capex - Sulkies and buggies (profile timing) Building capex - PRACC Carpark & Drainage (profile timing) Building capex - Fire Shed Schedule 5 Building capex - Caravan Park Improvements Building Capex - Childcare centre Building Capex - Town Hall Election Promise Purchase of Furniture & Equipment No purchases made to date. Purchase of Road Infrastructure Assets Roads program work in progress (profile timing) Purchase of Infrastructure Assets - Parks & Ovals The variance of park capital expenditure relates to the Youth Park, Pocket park and solar lighting yet to start Parks capex - Youth Park Park capex - Pingelly Pocket Park	33,630 326,947 49,998 41,633 25,000 250,194 23,288	30,950 276,939	100% ▼
Purchase of Land & Buildings Building capex - Sulkies and buggies (profile timing) Building capex - PRACC Carpark & Drainage (profile timing) Building capex - Fire Shed Schedule 5 Building capex - Caravan Park Improvements Building Capex - Childcare centre Building Capex - Town Hall Election Promise Purchase of Furniture & Equipment No purchases made to date. Purchase of Road Infrastructure Assets Roads program work in progress (profile timing) Purchase of Infrastructure Assets - Parks & Ovals The variance of park capital expenditure relates to the Youth Park, Pocket park and solar lighting yet to start Parks capex - Youth Park Park capex - Pingelly Pocket Park Park capex - Solar Lighting Park Capex Water Improvements	33,630 326,947 49,998 41,633 25,000 250,194 23,288 4,998	30,950 276,939 312,513	100% ▼ 39% ▼ 75% ▼
Purchase of Land & Buildings Building capex - Sulkies and buggies (profile timing) Building capex - PRACC Carpark & Drainage (profile timing) Building capex - Fire Shed Schedule 5 Building capex - Caravan Park Improvements Building Capex - Childcare centre Building Capex - Town Hall Election Promise Purchase of Furniture & Equipment No purchases made to date. Purchase of Road Infrastructure Assets Roads program work in progress (profile timing) Purchase of Infrastructure Assets - Parks & Ovals The variance of park capital expenditure relates to the Youth Park, Pocket park and solar lighting yet to start Parks capex - Youth Park Park capex - Pingelly Pocket Park Park capex - Solar Lighting	33,630 326,947 49,998 41,633 25,000 250,194 23,288 4,998	30,950 276,939	100% ▼ 39% ▼ 75% ▼
Purchase of Land & Buildings Building capex - Sulkies and buggies (profile timing) Building capex - PRACC Carpark & Drainage (profile timing) Building capex - Fire Shed Schedule 5 Building capex - Caravan Park Improvements Building Capex - Childcare centre Building Capex - Town Hall Election Promise Purchase of Furniture & Equipment No purchases made to date. Purchase of Road Infrastructure Assets Roads program work in progress (profile timing) Purchase of Infrastructure Assets - Parks & Ovals The variance of park capital expenditure relates to the Youth Park, Pocket park and solar lighting yet to start Parks capex - Youth Park Park capex - Pingelly Pocket Park Park capex - Solar Lighting Park Capex Water Improvements Purchase of Infrastructure Assets - Bridges	33,630 326,947 49,998 41,633 25,000 250,194 23,288 4,998	30,950 276,939 312,513	100% ▼ 39% ▼ 75% ▼
Purchase of Land & Buildings Building capex - Sulkies and buggies (profile timing) Building capex - PRACC Carpark & Drainage (profile timing) Building capex - Fire Shed Schedule 5 Building capex - Caravan Park Improvements Building Capex - Childcare centre Building Capex - Town Hall Election Promise Purchase of Furniture & Equipment No purchases made to date. Purchase of Road Infrastructure Assets Roads program work in progress (profile timing) Purchase of Infrastructure Assets - Parks & Ovals The variance of park capital expenditure relates to the Youth Park, Pocket park and solar lighting yet to start Parks capex - Youth Park Park capex - Pingelly Pocket Park Park capex - Solar Lighting Park Capex Water Improvements Purchase of Infrastructure Assets - Bridges	33,630 326,947 49,998 41,633 25,000 250,194 23,288 4,998	30,950 276,939 312,513	100% ▼ 39% ▼ 75% ▼
Purchase of Land & Buildings Building capex - Sulkies and buggies (profile timing) Building capex - PRACC Carpark & Drainage (profile timing) Building capex - Fire Shed Schedule 5 Building capex - Caravan Park Improvements Building Capex - Childcare centre Building Capex - Town Hall Election Promise Purchase of Furniture & Equipment No purchases made to date. Purchase of Road Infrastructure Assets Roads program work in progress (profile timing) Purchase of Infrastructure Assets - Parks & Ovals The variance of park capital expenditure relates to the Youth Park, Pocket park and solar lighting yet to start Parks capex - Youth Park Park capex - Youth Park Park capex - Solar Lighting Park Capex Water Improvements Purchase of Infrastructure Assets - Bridges Review Street Bridge is work in progress Purchase of Infrastructure Assets - Other Infrastructure other capex - The signage and streetscape has not yet commenced	33,630 326,947 49,998 41,633 25,000 250,194 23,288 4,998 34,033	30,950 276,939 312,513	100% ▼ 39% ▼ 75% ▼
Purchase of Land & Buildings Building capex - Sulkies and buggies (profile timing) Building capex - PRACC Carpark & Drainage (profile timing) Building capex - Fire Shed Schedule 5 Building capex - Caravan Park Improvements Building Capex - Childcare centre Building Capex - Town Hall Election Promise Purchase of Furniture & Equipment No purchases made to date. Purchase of Road Infrastructure Assets Roads program work in progress (profile timing) Purchase of Infrastructure Assets - Parks & Ovals The variance of park capital expenditure relates to the Youth Park, Pocket park and solar lighting yet to start Parks capex - Youth Park Park capex - Pingelly Pocket Park Park capex - Solar Lighting Park Capex Water Improvements Purchase of Infrastructure Assets - Bridges Review Street Bridge is work in progress Purchase of Infrastructure Assets - Other	33,630 326,947 49,998 41,633 25,000 250,194 23,288 4,998 34,033	30,950 276,939 312,513	100% ▼ 39% ▼ 75% ▼
Purchase of Land & Buildings Building capex - Sulkies and buggies (profile timing) Building capex - PRACC Carpark & Drainage (profile timing) Building capex - Fire Shed Schedule 5 Building capex - Caravan Park Improvements Building Capex - Childcare centre Building Capex - Town Hall Election Promise Purchase of Furniture & Equipment No purchases made to date. Purchase of Road Infrastructure Assets Roads program work in progress (profile timing) Purchase of Infrastructure Assets - Parks & Ovals The variance of park capital expenditure relates to the Youth Park, Pocket park and solar lighting yet to start Parks capex - Youth Park Park capex - Pingelly Pocket Park Park capex - Pingelly Pocket Park Park capex - Solar Lighting Park Capex Water Improvements Purchase of Infrastructure Assets - Bridges Review Street Bridge is work in progress Purchase of Infrastructure Assets - Other Infrastructure Assets - Other Infrastructure other capex - The signage and streetscape has not yet commenced WA Bike Network construction is work in progress (profile timing)	33,630 326,947 49,998 41,633 25,000 250,194 23,288 4,998 34,033	30,950 276,939 312,513	100% ▼ 39% ▼ 75% ▼
Purchase of Land & Buildings Building capex - Sulkies and buggies (profile timing) Building capex - PRACC Carpark & Drainage (profile timing) Building capex - Fire Shed Schedule 5 Building capex - Caravan Park Improvements Building Capex - Childcare centre Building Capex - Town Hall Election Promise Purchase of Furniture & Equipment No purchases made to date. Purchase of Road Infrastructure Assets Roads program work in progress (profile timing) Purchase of Infrastructure Assets - Parks & Ovals The variance of park capital expenditure relates to the Youth Park, Pocket park and solar lighting yet to start Parks capex - Youth Park Park capex - Pingelly Pocket Park Park capex - Solar Lighting Park Capex Water Improvements Purchase of Infrastructure Assets - Bridges Review Street Bridge is work in progress Purchase of Infrastructure Assets - Other Infrastructure other capex - The signage and streetscape has not yet commenced WA Bike Network construction is work in progress (profile timing)	33,630 326,947 49,998 41,633 25,000 250,194 23,288 4,998 34,033	30,950 276,939 312,513 111,374 30,447	100% ▼ 39% ▼ 75% ▼ 68% ▼
Purchase of Land & Buildings Building capex - Sulkies and buggies (profile timing) Building capex - PRACC Carpark & Drainage (profile timing) Building capex - Fire Shed Schedule 5 Building capex - Caravan Park Improvements Building Capex - Childcare centre Building Capex - Town Hall Election Promise Purchase of Furniture & Equipment No purchases made to date. Purchase of Road Infrastructure Assets Roads program work in progress (profile timing) Purchase of Infrastructure Assets - Parks & Ovals The variance of park capital expenditure relates to the Youth Park, Pocket park and solar lighting yet to start Parks capex - Youth Park Park capex - Pingelly Pocket Park Park capex - Solar Lighting Park Capex Water Improvements Purchase of Infrastructure Assets - Bridges Review Street Bridge is work in progress Purchase of Infrastructure Assets - Other Infrastructure Other capex - The signage and streetscape has not yet commenced WA Bike Network construction is work in progress (profile timing) REPORTABLE CAPITAL REVENUE VARIATIONS Transfers to Restricted Assets (Reserves)	33,630 326,947 49,998 41,633 25,000 250,194 23,288 4,998 34,033	30,950 276,939 312,513	100% ▼ 39% ▼ 75% ▼
Purchase of Land & Buildings Building capex - Sulkies and buggies (profile timing) Building capex - PRACC Carpark & Drainage (profile timing) Building capex - Fire Shed Schedule 5 Building capex - Caravan Park Improvements Building capex - Childcare centre Building Capex - Town Hall Election Promise Purchase of Furniture & Equipment No purchases made to date. Purchase of Road Infrastructure Assets Roads program work in progress (profile timing) Purchase of Infrastructure Assets - Parks & Ovals The variance of park capital expenditure relates to the Youth Park, Pocket park and solar lighting yet to start Parks capex - Youth Park Park capex - Pingelly Pocket Park Park capex - Solar Lighting Park Capex Water Improvements Purchase of Infrastructure Assets - Bridges Review Street Bridge is work in progress Purchase of Infrastructure Assets - Other Infrastructure other capex - The signage and streetscape has not yet commenced WA Bike Network construction is work in progress (profile timing)	33,630 326,947 49,998 41,633 25,000 250,194 23,288 4,998 34,033	30,950 276,939 312,513 111,374 30,447	100% ▼ 39% ▼ 75% ▼ 68% ▼
Building capex - Sulkies and buggies (profile timing) Building capex - PRACC Carpark & Drainage (profile timing) Building capex - Fire Shed Schedule 5 Building capex - Caravan Park Improvements Building capex - Caravan Park Improvements Building Capex - Childcare centre Building Capex - Town Hall Election Promise Purchase of Furniture & Equipment No purchases made to date. Purchase of Road Infrastructure Assets Roads program work in progress (profile timing) Purchase of Infrastructure Assets - Parks & Ovals The variance of park capital expenditure relates to the Youth Park, Pocket park and solar lighting yet to start Parks capex - Youth Park Park capex - Youth Park Park capex - Solar Lighting Park Capex - Bringelly Pocket Park Park capex - Water Improvements Purchase of Infrastructure Assets - Bridges Review Street Bridge is work in progress Purchase of Infrastructure Assets - Other Infrastructure other capex - The signage and streetscape has not yet commenced WA Bike Network construction is work in progress (profile timing) REPORTABLE CAPITAL REVENUE VARIATIONS Transfers to Restricted Assets (Reserves) Interest was transferred at the TDA maturity, with the remainder to occur at the end of the financial year	33,630 326,947 49,998 41,633 25,000 250,194 23,288 4,998 34,033	30,950 276,939 312,513 111,374 30,447	100% ▼ 39% ▼ 75% ▼ 68% ▼ 12% ▼
Building capex - Sulkies and buggies (profile timing) Building capex - PRACC Carpark & Drainage (profile timing) Building capex - Fire Shed Schedule 5 Building capex - Carawan Park Improvements Building Capex - Childcare centre Building Capex - Childcare centre Building Capex - Town Hall Election Promise Purchase of Furniture & Equipment No purchases made to date. Purchase of Road Infrastructure Assets Roads program work in progress (profile timing) Purchase of Infrastructure Assets - Parks & Ovals The variance of park capital expenditure relates to the Youth Park, Pocket park and solar lighting yet to start Parks capex - Youth Park Park capex - Pingelly Pocket Park Park capex - Solar Lighting Park Capex Water Improvements Purchase of Infrastructure Assets - Bridges Review Street Bridge is work in progress Purchase of Infrastructure Assets - Other Infrastructure Other capex - The signage and streetscape has not yet commenced WA Bike Network construction is work in progress (profile timing) REPORTABLE CAPITAL REVENUE VARIATIONS Transfers to Restricted Assets (Reserves) Interest was transferred at the TDA maturity, with the remainder to occur at the end of the financial year Transfers to occur at the end of the financial year	33,630 326,947 49,998 41,633 25,000 250,194 23,288 4,998 34,033	30,950 276,939 312,513 111,374 30,447 236,567 (159,000)	100% ▼ 39% ▼ 75% ▼ 68% ▼ 12% ▼ -100%
Purchase of Land & Buildings Building capex - Sulkies and buggies (profile timing) Building capex - PRACC Carpark & Drainage (profile timing) Building capex - Fire Shed Schedule 5 Building capex - Caravan Park Improvements Building Capex - Caravan Park Improvements Building Capex - Town Hall Election Promise Purchase of Furniture & Equipment No purchases made to date. Purchase of Road Infrastructure Assets Roads program work in progress (profile timing) Purchase of Infrastructure Assets - Parks & Ovals The variance of park capital expenditure relates to the Youth Park, Pocket park and solar lighting yet to start Parks capex - Youth Park Park capex - Fingelly Pocket Park Park capex - Solar Lighting Park Capex Water Improvements Purchase of Infrastructure Assets - Bridges Review Street Bridge is work in progress Purchase of Infrastructure Assets - Other Infrastructure other capex - The signage and streetscape has not yet commenced WA Bike Network construction is work in progress (profile timing) REPORTABLE CAPITAL REVENUE VARIATIONS Transfers to Restricted Assets (Reserves) Interest was transferred at the TDA maturity, with the remainder to occur at the end of the financial year Transfers from Restricted Assets (Reserves)	33,630 326,947 49,998 41,633 25,000 250,194 23,288 4,998 34,033	30,950 276,939 312,513 111,374 30,447	100% ▼ 39% ▼ 75% ▼ 68% ▼ 12% ▼

SHIRE OF PINGELLY NOTES TO AND FORMING PART OF THE STATEMENT OF FINANCIAL ACTIVITY FOR THE PERIOD 1 APRIL 2023 TO 30 APRIL 2023

FOR THE PERIOD	1 APRIL 2023 10 3	00 APRIL 2023		A*!
ACQUISITION OF ASSETS	2022/23 Adopted Budget \$	2022/23 Revised Budget \$	2022/23 YTD Budget \$	April 2023 YTD Actual \$
The following assets have been acquired during the period under review:	Ψ	Ψ	Ψ	Ψ
By Program				
Administration Furniture And Equipment	37,150	37,150	30,950	_
Law, Order & Public Safety				
Fire Prevention				
Plant Purchase - Schedule 5 Bfb	261,300	407,844	407,844	407,84
Plant Purchase - Schedule 5 Ses Building Purchase Schedule 5	0 463,414	355,501 463,414	355,501 331,010	355,50 406
Education & Welfare				
<u>Education</u> Building Purchase - Education Schedule 8	50,000	50,000	49,998	836
· ·	33,333	33,333	10,000	
Recreation & Culture Public Halls Civic Centres				
Sulkies & Buggies	150,000	60,000	60,000	55,661
Town Hall Election promise	,	25,000	25,000	
Other Recreation & Sport				
Capex - Infra Parks & Ovals	128,000	128,000	127,998	93,965
Pingelly Pocket Park - Expenditure Youth Precinct	31,000 250,194	31,000 250,194	31,000 250,194	7,712
Solar Lighting Rec And Culture	5,000	5,000	4,998	-
Other Culture	0,000	0,000	1,000	
Capex - Pracc Carpark And Drainage	40,368	40,368	33,630	-
Pracc Lighting Project	50,000	50,000	50,000	50,000
Transport				
<u>Construction - Roads, Bridges, Depots</u> Furniture & Equipment				
Furniture & Equipment Purchase - Schedule 12 Bridges	0	0	0	-
Capex - Review Street Bridge # 5165 0.94Slk	204,650	204,650	163,712	52,338
Roads Construction Somerset Street	137,597	130,194	130,194	898
Crsf Jingaring Road Gravel Resheeting	173,318	173,318	144,420	187,527
Capex - Rrg Wickepin Pingelly Slk 7.9-9.0	516,429	516,429	430,340	239,590
Wa Bicycle Network Schedule 12	260,000	260,000	208,000	211,845
Footpath Construction Footpaths - Construction	12,244	12,244	12,240	1232
Road Plant Purchases				
Replacement Tipper Truck	70,000	45,000	45,000	-
Hallmark Side Tipper		35,000	35,000	45,807
Capex - Psm01 Upgrade 2014 Holden Colorado	34,000	25,200	25,200	25,200
Capex - Kubota Ride On Mower Decks Upgrade Tipper Truck	20,000	10,000 20,000	10,000 20,000	- 18,298
Economic Services				
Tourism & Area Promotion				
Caravan Park Improvements - Chalets	50,000	50,000	49,998	
Signage & Streetscape	60,000	40,000	40,000	570
	3,004,664	3,425,506	3,072,227	1,782,647
By Class				
Buildings	803,782	738,782	599,636	118,089
Furniture & Equipment	37,150	37,150	30,950	110,088
Right of Use Asset - P & E	0	0	0	-
Plant & Equipment	385,300	898,545	898,545	852,649
Infrastructure - Roads	827,344	819,941	704,954	428,015
Infrastructure - Footpaths	12,244	12,244	12,240	12,326
Infrastructure - Kerbs & Drains Infrastructure - Parks & Ovals	0 414,194	0 414,194	0 414,190	101,677
Infrastructure - Parks & Ovais Infrastructure - Bridges	414,194 204,650	204,650	414,190 163,712	52,338
Infrastructure - Other	320,000	300,000	248,000	217,553
		0.405.500		
	3,004,664	3,425,506	3,072,227	1,782,647

38

NOTES TO AND FORMING PART OF THE STATEMENT OF FINANCIAL ACTIVITY

FOR THE PERIOD 1 APRIL 2023 TO 30 APRIL 2023

2. DISPOSALS OF ASSETS

The following assets have been disposed of during the period under review:

		Wr	itten Down Val	e Sale Proceeds		Profit(Loss)		Profit(Loss)		
	By Program			April			April			April
		2022	/23	2023	202	2/23	2023	202	2/23	2023
Asset		Budget	Revised	Actual	Budget	Revised	Actual	Budget	Revised	Actual
No		\$	Budget	\$	\$	Budget	\$	\$	Budget	\$
	Transport									
PSM01	PSM01 - 2014 Holden Colorado 4 X 4 PN810	17,000		10,000	12,000		15,402	(5,000)	0	5,402
PT20	Tipper truck		38,830	38,291		20,000	43,179		(18,830)	4,888
PM4	Conplant Roller		15,000	15,000		10,000	22,236		(5,000)	7,236
	Right of Use Copier		24,430	24,430		0	0	0	(24,430)	(24,430)
PBF2	Isuzu Bush Fire Truck			0		0	0		0	0
•		17,000	78,260	87,721	12,000	30,000	80,817	(5,000)	(48,260)	(6,904)

By Class of Asset		Written Down Value		Sale Proceeds			Profit(Loss)			
		2022	122	April	202	2/22	April	202	20/22	April
Asset		2022 Budget	Revised	2023 Actual	Budget	2/23 Revised	2023 Actual	Budget	2/23 Revised	2023 Actual
No		\$	Budget	\$	\$	Budget	\$	\$	Budget	\$
	Plant & Equipment									
PSM01	PSM01 - 2014 Holden Colorado 4 X 4 PN810	17,000	0	10,000	12,000	0	15,402	(5,000)	0	5,402
PT20	Tipper truck		38,830	38,291		20,000	43,179		(18,830)	4,888
PM4	Conplant Roller		15,000	15,000		10,000	22,236		(5,000)	7,236
	ROU Asset Plant & Equipment									
	Right of Use Copier	0	24,430	24,430	0	0	0	0	(24,430)	(24,430)
PBF2	Isuzu Bush Fire Truck	0	0	0	0	0	0	0	0	0
-		17,000	78,260	87,721	12,000	30,000	80,817	(5,000)	(48,260)	(6,904)

Summary

Profit on Asset Disposals Loss on Asset Disposals

202	2022/23					
Adopted	Revised	2023				
Budget	Actual					
\$	\$	\$				
0	0	17,526				
(5,000)		(24,430)				
(5,000)	(48,260)	(6,904)				

NOTES TO AND FORMING PART OF THE STATEMENT OF FINANCIAL ACTIVITY

FOR THE PERIOD 1 APRIL 2023 TO 30 APRIL 2023

3. INFORMATION ON BORROWINGS

(a) Debenture Repayments

	Principal 1-Jul-22	• 1		-		Interest Repayments			
Particulars		2022/23 Budget \$	2022/23 Actual \$	2022/23 Budget \$	2022/23 Actual \$	2022/23 Budget \$	2022/23 Actual \$	2022/23 Budget \$	2022/23 Actual \$
Education & Welfare Loan 120 - SSL Pingelly Cottage Homes *	113,589	0	0	19,920	9,802	93,669	103,787	7,032	5,904
Recreation & Culture Loan 123 - Recreation and Cultural Centre Loan 124 - Recreation and Cultural Centre	1,849,207 1,097,502	0	0	109,450 1,097,502	,	1,739,757 0	1,795,052 0	76,712 3,586	,
	3,060,298	0	0	1,226,872	1,161,459	1,833,426	1,898,839	87,329	73,346

^(*) Self supporting loan financed by payments from third parties.

All other loan repayments were financed by general purpose revenue.

3. INFORMATION ON LEASES

(b) Lease Repayments

	Principal	Ne	W	Lease Principal		Lease Principal		Lease Interest	
	1-Jul-22	Lea	Lease Rep		yments Outsta		nding Repayment		ments
		2022/23	2022/23	2022/23	2022/23	2022/23	2022/23	2022/23	2022/23
Particulars		Budget \$	Actual \$	Budget \$	Actual \$	Budget \$	Actual \$	Budget \$	Actual \$
Administration									
Photocopier Lease	16,154	0	0	16,154	10,729	0	5,425	824	157
Solar System-Admin Office	8,914	0	0	3,442	3,422	5,472	5,491	592	413
Server Lease	32,798	0	0	8,788	8,788	24,010	24,011	1,932	1,518
CCTV Server Lease	16,201	0	0	3,971	3,971	12,230	12,230	818	888
Grader Lease	231,357	0	0	60,524	50,306	170,834	181,050	6,297	5,377
Loader Lease	86,570	0	0	15,000	15,214	71,570	0	5,564	6,206
	391,994	0	0	107,879	92,431	284,116	228,207	16,026	14,560

NOTES TO AND FORMING PART OF THE STATEMENT OF FINANCIAL ACTIVITY

FOR THE PERIOD 1 APRIL 2023 TO 30 APRIL 2023

		2022	April	
		Adopted Budget	Revised Budget	2023 Actual
		\$	\$	\$
4.	RESERVES			
	Cash Backed Reserves			
(a)	Leave Reserve			
	Opening Balance	196,395	196,395	196,395
	Amount Set Aside / Transfer to Reserve Amount Used / Transfer from Reserve	185 0	185	1,070 0
	Amount Osed / Hansier nom Reserve	196,580	196,580	197,465
4.3	Plant Basses			
(b)	Plant Reserve Opening Balance	85,124	85,125	85,125
	Amount Set Aside / Transfer to Reserve	239,407	239,407	464
	Amount Used / Transfer from Reserve	(124,000)	(159,000)	0
		200,531	165,532	85,589
(c)	Building and Recreation Reserve			
` ,	Opening Balance	374,932	374,933	374,933
	Amount Set Aside / Transfer to Reserve	2,068	2,068	2,043
	Amount Used / Transfer from Reserve	377,000	377,001	376,976
			071,001	0.0,0.0
(d)	Electronic Equipment Reserve			
	Opening Balance Amount Set Aside / Transfer to Reserve	54,793 35,249	54,793 35,249	54,793 298
	Amount Used / Transfer from Reserve	(37,150)	(37,150)	298
	,	52,892	52,892	55,091
(0)	Community Bus Reserve			
(6)	Opening Balance	43,979	43,979	43,979
	Amount Set Aside / Transfer to Reserve	20,220	20,220	240
	Amount Used / Transfer from Reserve	0	0	0
		64,199	64,199	44,219
(f)	Swimming Pool Reserve	#		
	Opening Balance	33,072	33,072	33,072
	Amount Set Aside / Transfer to Reserve Amount Used / Transfer from Reserve	5,166 0	5,166	180 0
	Amount Osed / Hansler Holli Neserve	38,238	38,238	33,252
()	Defense Otto Delegis (Oleanor Desense			
(9)	Refuse Site Rehab/Closure Reserve Opening Balance	16,236	16,236	16,236
	Amount Set Aside / Transfer to Reserve	82	82	88
	Amount Used / Transfer from Reserve	0	0	0
		16,318	16,318	16,324
(h)	Tutanning Nature Reserve			
	Opening Balance	1,997	1,997	1,997
	Amount Set Aside / Transfer to Reserve	18	18	11
	Amount Used / Transfer from Reserve	<u>0</u> 2,015	2,015	2,008
			2,013	2,000
(I)	Wheatbelt Secondary Freight Network Reserv		40,000	40.000
	Opening Balance Amount Set Aside / Transfer to Reserve	40,000 800	40,000	40,000 218
	Amount Used / Transfer from Reserve	0	0	0
		40,800	40,800	40,218
	Total Cash Backed Reserves	988,573	953,575	851,142

All of the above reserve accounts are to be supported by money held in financial institutions.

NOTES TO AND FORMING PART OF THE STATEMENT OF FINANCIAL ACTIVITY

FOR THE PERIOD 1 APRIL 2023 TO 30 APRIL 2023

	2022	/23	April
	Adopted	Revised	2023
	Budget	Budget	Actual
	\$	\$	\$
I. RESERVES (Continued)			
Cash Backed Reserves (Continued)			
Summary of Transfers To Cash Backed Reserves			
Transfers to Reserves			
Leave Reserve	185	185	1,070
Plant Reserve	239,407	239,407	464
Building and Recreation Reserve	2,068	2,068	2,043
Electronic Equipment Reserve	35,249	35,249	298
Community Bus Reserve	20,220	20,220	240
Swimming Pool Reserve	5,166	5,166	180
Refuse Site Rehab/Closure Reserve	82	82	88
Tutanning Nature Reserve	18	18	11
Wheatbelt Secondary Freight Network Reserve	800	800	218
	303,195	303,195	4,612
Transfers from Reserves			
Leave Reserve	0	0	0
Plant Reserve	(124,000)	(159,000)	0
Building Reserve	0	0	0
Electronic Equipment Reserve	(37,150)	(37,150)	0
Community Bus Reserve	0	0	0
Swimming Pool Reserve	0	0	0
Refuse Site Rehab/Closure Reserve	0	0	0
Tutanning Nature Reserve	0	0	0
Wheatbelt Secondary Freight Network Reserve	(161,1 50)	(196,150)	0
	(101,130)	(190,150)	0
Total Transfer to/(from) Reserves	142,045	107,045	4,612

In accordance with council resolutions in relation to each reserve account, the prpose for which the reserves are set aside are as follows:

Leave Reserve

- to be used to fund annual and long service leave requirements.

Plant Reserve

- to be used for the purchase of major plant.

Building and Recreation Reserve

- to be used to fund the renovation/purchase of Shire of Pingelly buildings and Recreation Infrastructure.

Electronic Equipment Reserve

- to be used to fund the purchase of administration computer system equipment.

Community Bus Reserve

- to be used to fund the change-over of the community bus.

Swimming Pool Reserve

- to be used to fund the upgrading of the swimming pool complex

Joint Venture Housing Reserve

- to be used for the future maintenance of the Joint Venture units

Refuse Site Rehab/Closure Reserve

- to be used to faciliate the rehabilitation/closure of the town refuse site.

Tutanning Nature Reserve

- to be used for the operations, improvements and promotion of the Tutanning Nature Reserve Wheatbelt Secondary Freight Network Reserve

- to be used for the Shire of Pingelly's contribution for Infrastructure renewal for future Wheatbelt Secondary Freight network capital renewal

NOTES TO AND FORMING PART OF THE STATEMENT OF FINANCIAL ACTIVITY

FOR THE PERIOD 1 APRIL 2023 TO 30 APRIL 2023

		2022/2023 June Actual	April 2023 Actual
5.	NET CURRENT ASSETS	\$	\$
	Composition of Estimated Net Current Asset Position	on	
	CURRENT ASSETS		
	Cash - Unrestricted Cash - Restricted Unspent Grants Cash - Restricted Unspent Loans Cash - Restricted Bonds & Deposits Cash - Restricted Reserves Receivables (Budget Purposes Only) Rates Outstanding Sundry Debtors Provision for Doubtful Debts Gst Receivable Contract Asset Loans - clubs/institutions Accrued Income/Payments In Advance Investments Inventories	2,595,254 0 14,384 846,529 0 222,839 303,291 (1,003) 0 19,920 4,644 5,000 19,694	237,647 847,685 (0) 16,983 851,141 0 289,755 185,499 (1,003) 33,622 0 10,119 0 5,000 4,953
	LESS: CURRENT LIABILITIES	4,030,553	2,481,399
	Payables and Provisions (Budget Purposes Only) Sundry Creditors Accrued Interest On Loans Accrued Salaries & Wages Bonds & Deposits Held Income In Advance Gst Payable Payroll Creditors Contract Liabilities Performance Obligation Liability Prepaid Rates Liability Current Lease Liability Accrued Expenses PAYG Liability Other Payables Current Employee Benefits Provision Current Loan Liability	0 (308,739) (369) (54,117) (14,384) (127,359) 0 (807,235) (31,549) (107,688) (59,083) 0 (12,871) (373,024) (1,226,872) (3,123,290)	(59,976) (27,529) - (16,983) (72,594) (30,195) - (775,091) (39,496) (15,257) (4,399) (63,808) 45,036 (373,024) (65,414)
	NET CURRENT ASSET POSITION	907,263	982,671
	Less: Cash - Reserves - Restricted Less: Cash - Unspent Grants/Loans - Fully Restricted Less: Current Loans - Clubs / Institutions Less: Investments Add Back: Component of Leave Liability not Required to be Funded Add Back: Current Loan Liability Add Back: Current Lease Liability Adjustment in Accounting policies Adjustment for Trust Transactions Within Muni ESTIMATED SURPLUS/(DEFICIENCY) C/FWD	(846,529) 0 (19,920) (5,000) 373,024 1,226,872 107,688 0 0 1,743,396	(851,141) 0 (10,119) (5,000) 373,024 65,414 15,257 0 0 570,106

NOTES TO AND FORMING PART OF THE STATEMENT OF FINANCIAL ACTIVITY

FOR THE PERIOD 1 APRIL 2023 TO 30 APRIL 2023

6. RATING INFORMATION

RATE TYPE	Rate in	Number of Properties	Rateable Value \$	2022/23 Rate Revenue \$	2022/23 Interim Rates \$	2022/23 Back Rates \$	2022/23 Total Revenue \$	2022/23 Adopted Budget \$
General Rate			·	·	·	•	·	
GRV - Residential	0.13417	318	3,624,452	486,293	3,122		489,415	486,282
GRV - Rural Residential	0.13417	65	807,924	108,399			108,399	108,397
GRV - Commercial/Industrial	0.13417	28	396,080	53,142			53,142	53,141
GRV - Townsites	0.13417	12	144,560	19,396			19,396	19,395
UV - Broadacre Rural	0.008550	232	173,853,000	1,486,443	(2,415)		1,484,028	1,486,791
Non Rateable					, ,			
Sub-Totals		655	178,826,016	2,153,673	708	0	2,154,381	2,154,006
	Minimum		,		-			
Minimum Rates	\$							
GRV - Residential	993	62	85,646	61,566			61,566	61,566
GRV - Rural Residential	993	24	56,220	23,832			23,832	23,832
GRV - Commercial/Industrial	993	14	58,080	13,902			13,902	13,902
GRV - Townsites	993	8	17,185	7,944			7,944	7,944
UV - Broadacre Rural	993	69	5,157,530	68,517			68,517	68,517
								0
Sub-Totals		177	5,374,661	175,761	0	0	175,761	175,761
							2,330,142	2,329,767
Ex Gratia Rates							0	236
Movement in Excess Rates							0	0
Total Amount of General Rates							2,330,142	2,330,003
Specified Area Rates							2,000,1.12	0
Ex Gratia Rates							0	
Total Rates							2,330,142	2,330,003

All land except exempt land in the Shire of Pingelly is rated according to its Gross Rental Value (GRV) in townsites or Unimproved Value (UV) in the remainder of the Shire.

The general rates detailed above for the 2021/22 financial year have been determined by Council on the basis of raising the revenue required to meet the deficiency between the total estimated expenditure proposed in the budget and the estimated revenue to be received from all sources other than rates and also bearing considering the extent of any increase in rating over the level adopted in the previous year.

The minimum rates have been determined by Council on the basis that all ratepayers must make a reasonable contribution to the cost of the Local Government services/facilities.

NOTES TO AND FORMING PART OF THE STATEMENT OF FINANCIAL ACTIVITY

FOR THE PERIOD 1 APRIL 2023 TO 30 APRIL 2023

7. OPERATING STATEMENT

	April 2023	2022/23 Revised	2022/23 Adopted	2021/22
	Actual	Budget	Budget	Actual
OPERATING REVENUES	\$	\$	\$	\$
Governance	57,167	57,225	57,225	119,335
General Purpose Funding	2,707,160	2,810,670	2,753,872	4,085,151
Law, Order, Public Safety	847,296	1,351,589	1,043,001	329,529
Health	2,390	2,461	2,461	2,423
Education and Welfare	19,388	70,041	23,041	14,676
Housing	0	0	0	0
Community Amenities	217,629	223,160	220,740	212,823
Recreation and Culture	263,157	685,201	628,010	998,919
Transport	707,731	1,649,292	1,593,395	905,168
Economic Services	65,682	209,095	229,095	76,254
Other Property and Services	31,556	34,521	59,379	146,601
TOTAL OPERATING REVENUE	4,919,156	7,093,255	6,610,219	6,890,879
OPERATING EXPENSES				
Governance	395,502	522,408	495,265	443,219
General Purpose Funding	187,784	228,752	226,770	197,522
Law, Order, Public Safety	312,340	422,886	513,836	484,666
Health	143,927	187,897	184,622	170,240
Education and Welfare	92,836	117,149	111,862	102,878
Housing	0	0	0	0
Community Amenities	310,940	407,558	406,344	356,483
Recreation & Culture	1,283,116	1,590,669	1,509,928	1,405,558
Transport	2,183,560	2,900,569	2,877,742	2,805,130
Economic Services	366,287	526,663	526,663	397,576
Other Property and Services	102,188	24,809	7,214	40,817
TOTAL OPERATING EXPENSE	5,378,480	6,929,361	6,860,247	6,404,090
CHANGE IN NET ASSETS				
RESULTING FROM OPERATIONS	(459,324)	163,895	(250,027)	486,788

NOTES TO AND FORMING PART OF THE STATEMENT OF FINANCIAL ACTIVITY

FOR THE PERIOD 1 APRIL 2023 TO 30 APRIL 2023

8. STATEMENT OF FINANCIAL POSITION

	April 2023 Actual	2021/22 Actual
	\$	\$
CURRENT ASSETS		
Cash and Cash Equivalents	1,936,472	3,441,783
Investments Current	5,000	5,000
Trade and Other Receivables	517,991	549,692
Inventories	4,953	19,694
Restricted Cash - Bonds & Deposits	16,983	14,384
TOTAL CURRENT ASSETS	2,481,399	4,030,553
NON-CURRENT ASSETS		
Other Receivables	168,110	168,110
Inventories	0	0
Property, Plant and Equipment	23,928,644	23,550,977
Infrastructure	65,163,425	66,075,824
Investments Non Current	58,353	58,353
TOTAL NON-CURRENT ASSETS	89,318,532	89,853,264
TOTAL ASSETS	91,799,931	93,883,817
CURRENT LIABILITIES		
Trade and Other Payables	1,043,308	1,509,011
Long Term Borrowings	65,414	1,226,872
Provisions	373,024	373,024
Bonds & Deposits Liability	16,983	14,384
TOTAL CURRENT LIABILITIES	1,498,729	3,123,291
NON CURRENT LIABULITIES		
NON-CURRENT LIABILITIES Trade and Other Payables	284,304	294 206
Long Term Borrowings	1,833,427	284,306 1,833,427
Provisions	23,656	23,656
TOTAL NON-CURRENT LIABILITIES	2,141,387	2,141,389
TOTAL LIABILITIES	3,640,116	5,264,680
TOTAL LIABILITIES	3,040,110	3,204,000
NET ASSETS	88,159,815	88,619,137
EQUITY		
Retained Surplus	32,088,149	32,592,083
Reserves - Cash Backed	851,141	806,529
Revaluation Surplus	55,220,525	55,220,525
TOTAL EQUITY	88,159,815	88,619,137

NOTES TO AND FORMING PART OF THE STATEMENT OF FINANCIAL ACTIVITY

FOR THE PERIOD 1 APRIL 2023 TO 30 APRIL 2023

9. FINANCIAL RATIOS

	2022 YTD	2021
Current Ratio	0.70	1.68
Operating Surplus Ratio	(0.71)	(0.18)

The above ratios are calculated as follows:

Current Ratio

(Current Assets MINUS Restricted Assets)
(Current Liabilities MINUS Liabilities Associated with Restricted Assets)

Purpose:

This is a modified commercial ratio designed to focus on the liquidity position of a local government that has arisen from past year's transactions.

Standards:

The standard is not met if the ratio is lower than 1:1 (less than 100%) The standard is met if the ratio is greater than 1:1 (100% or greater)

Below Std Std met

A ratio less than 1:1 means that a local government does not have

sufficient assets that can be quickly converted into cash to meet its immediate cash commitments. This may arise from a budget deficit from the past year, a Council decision to operate an overdraft or a decision to fund leave entitlements from next year's revenues.

Operating Surplus Ratio

(Operating Revenue MINUS Operating Expense)
(Own Source Operating Revenue)

Purpose:

This ratio is a measure of a local government's ability to cover its operational costs and have revenues available for capital funding or other purposes.

Standards:

Basic Standard is not met less than < 1% (< 0.01)
Basic Standard between 1% and 15% (0.01 and 0.15)
Advanced Standard greater than > 15% 10

Below Std Basic Std Adv Std

SHIRE OF PINGELLY RESTRICTED CASH RECONCILIATION 30 April 2023 Restricted Grants/Funds Received Projects GL/Job Account Total Year to date Actual Restricted Funds Restricted expenditure **Expenditure** Remaining Funds vear to 30 June current year 2022 2022/23 BR005 83,662 Review Street Bridge Special Funding Transport 136,000 52,338 LP001 50,000 6,250 PRACC Lighting, Drainage & Landscaping (LRCI 3) Recreation & Culture 56,250 11ES Sulkies and Buggies (LRCI 3) Recreation & Culture 45,000 45,000 Youth Precinct, Memorial Park & Pump Track (LRCI 3) Recreation & Culture IP008 Signage Streetscape Upgrades (LRCI 3) Tourism SS001 30,000 2,603 27,397 Tourism BU046 37,500 37,500 Caravan Park Improvements (LRCI 3) Wickepin Pingelly Seal (LRCI 3) Transport RRG05 97.500 97,500 Somerset Street upgrade (LRCI 3) CC89 97.646 898 96.748 Transport Childcare Upgrade Education & Welfare 0833 37.500 8.365 29,135 RRG05 Roads to Recovery Cfwd Transport 7.132 7.132 BIC01 39.000 WA Cycle Network All Aged shared path Department of Transport 39.000 Pingelly Pocket Park - RAC Recreation & Culture IP007 31,000 7,712 23.288 Roads to Recovery Installment Transport 141,904 DFES West Pingelly Fireshed Law Order & Public Safety 0596 231,707 231,707 135C 4,559 Heritage Survey & Listing (Dept Planning) Recreation & Culture 20,000 15,441 CG027 18,250 18,250 Regional Childcare attraction and retention grant Other Economic Services CG009 8,609 Pingelly Youth Strategy Other Economic Services 10,000 1,391 TG9 Queens Jubillee Tree Planting Recreation & Culture 20,000 12,099 7,901 Recreation & Culture CG022 13,000 4,786 7,176 1,037 Live & Local Music Keep Australia Beautiful Butt Poles (Dept Environment) Recreation & Culture 1175 4,920 4,116 804 RACIP(Regional Arts and Cultural Investment Program) Leveraged Cultural Planning Recreation & Culture 135C 50.000 25,000 15.000 10,000 People of Pingelly Past and Present Other Communitites CG026 44,895 19,000 25,468 427 Seniors Weeks Other Communitites 0805 1,000 1,000 Age is just a number Recreation & Culture CD032 5,000 875 4,125 Tutanning Walk Trails Department of Communities EV001 5.000 5.000 23,998 Australia Day 23,999 Sub Total 847,685 847.685 **Total Restricted Grant Funds** Available Cash GL/Job Account Interest Rate Balance Municipal Bank Muni Fund Bank 0111 (846, 367.45) Municipal Bank 0.05% Muni Fund Interest Bearing A/C 0111 1,130,655.59 Municipal Bank - TDA Muni Fund Bank TDA 0111 0.15% 800,493.15 Municipal Bank Till Float SES 0112 50.00 200.00 Municipal Bank Till Float 0113 300.00 Municipal Bank Petty Cash on hand 0114 Total Cash 1,085,331.29 Less Restricted Cash (847.684.79) **Total Unrestricted Cash** 237,646.50

15.2 Accounts Paid by Authority - April 2023

File Reference: **ADM0066** Location: **Not Applicable Not Applicable** Applicant: **Finance Officer** Author:

Disclosure of Interest:

Attachments: **List of Accounts**

Previous Reference: Nil

Summary

Council is requested to receive the list of accounts paid by authority for the month of April 2023.

Background

In accordance with Local Government (Financial Management) Regulations 1996 Clause 13

schedules of all payments made through Council's bank accounts are presented to the Committee and to Council.

Comment

Unless otherwise identified, all payments have been made in accordance with Council's adopted 2022/2023 Budget.

Consultation

Nil

Statutory Environment

Regulation 12 of the Local Government (Financial Management) Regulations provides that:

- A payment may only be made from the municipal fund or the trust fund
 - (a) if the local government has delegated to the CEO the exercise of its power to make payments from those funds — by the CEO: or
 - (b) otherwise, if the payment is authorised in advance by a resolution of the council.
- The council must not authorise a payment from those funds until a list prepared under (2) regulation 13(2) containing details of the accounts to be paid has been presented to the council.

Regulation 13 of the Local Government (Financial Management) Regulations provides that:

- If the local government has delegated to the CEO the exercise of its power to make payments from the municipal fund or the trust fund, a list of accounts paid by the CEO is to be prepared each month showing for each account paid since the last such list was prepared —

 - (a) the payee's name;(b) the amount of the payment;
 - (c) the date of the payment; and
 - (d) sufficient information to identify the transaction.
- (2) A list of accounts for approval to be paid is to be prepared each month showing —
 - (a) for each account which requires council authorisation in that month
 - the payee's name;
 - (ii) the amount of the payment; and
 - (iii) sufficient information to identify the transaction; and
 - (b) the date of the meeting of the Council to which the list is to be presented.
- A list prepared under sub regulation (1) or (2) is to be (3)
 - (a) presented to the Council at the next ordinary meeting of the council after the list is prepared; and
 - (b) recorded in the minutes of that meeting.

Policy Implications

There are no policy implications arising from this amendment.

Financial Implications

There are no known financial implications upon either the Council's current budget or long-term financial plan.

Strategic Implications

Goal 5	Innovation Leadership and Governance
Outcome 5.6	Financial systems are effectively managed
	Financial management and reporting systems are able to deliver on all administrative and management functions (including reporting) and long-term financial planning requirements

Risk Implications

Nisk implications			
Risk Failure to present a detailed listing of paymer prescribed form would result in non- complia the Local Government (Financial Mana Regulations 1996, which may result in a audit.			
Risk Rating (Prior to Treatment or Control)	Low (2)		
Principal Risk Theme	Reputational / Legislative		
Risk Action Plan (Controls or Treatment Proposed)	Nil		

Risk Matrix

Consequence		Insignificant	Minor	Moderate	Major	Catastrophic
Likelihood		1	2	3	4	5
Almost Certain	5	Medium (5)	High (10)	High (15)	Extreme (20)	Extreme (25)
Likely	4	Low (4)	Medium (8)	High (12)	High (16)	Extreme (20)
Possible	3	Low (3)	Medium (6)	Medium (9)	High (12)	High (15)
Unlikely	2	Low (2)	Low (4)	Medium (6)	Medium (8)	High (10)
Rare	1	Low (1)	Low (2)	Low (3)	Low (4)	Medium (5)

١	/ot	ina	PΔ	aui	rom	۱۵n	te:
•	/OI	ш	Re	aun	ren	ıen	18:

Simple Majority

Recommendation:

That Council receive the Accounts for Payments for April 2023 as authorised under delegated authority and in accordance with the Local Government (Financial Management) Regulations 1996:

To 30 April	2023:
-------------	-------

Municipal Account	\$263,603.91
Moved:	Seconded:

Attachment – Accounts Paid Presented for Endorsement April 2023

ACCOUNTS PAID PRESENTED FOR ENDORSEMENT APRIL 2023

EFT NUMBER	DATE	CREDITOR NAME	INVOICE DESCRIPTION	BANK CODE	INVOICE AMOUNT	TOTAL
EFT9931	19/04/2023	CWA PUMPHREYS BRIDGE	CATERING	1		264.00
INV 52	15/03/2023	CWA PUMPHREYS BRIDGE	MARCH COUNCIL MEETING DINNER		264.00	
EFT9932	19/04/2023	STATE LIBRARY OF WESTERN AUSTRALIA	FREIGHT RECOUP CHARGES	1		177.38
INV RI034784	16/03/2023	STATE LIBRARY OF WESTERN AUSTRALIA	JANUARY TO JUNE 2023		177.38	
EFT9934	19/04/2023	ST JOHN AMBULANCE AUSTRALIA (WA) INC.	CONSUMABLES	1		410.00
INV STKIN0004272	27/03/2023	ST JOHN AMBULANCE AUSTRALIA (WA) INC.	DEFIBRILLATOR BATTERY & PADS		410.00	
EFT9935	19/04/2023	CONSTRUCTION TRAINING FUND	BCITF COLLECTIONS	1		188.25
INV 167266	20/01/2023	CONSTRUCTION TRAINING FUND	UNDERPAYMENT ON INVOICE 167266		0.70	
INV 173685	21/03/2023	CONSTRUCTION TRAINING FUND	BCITF COLLECTIONS - 6785 YORK WILLIAMS ROAD 17.22/23		187.55	
EFT9936	19/04/2023	BELVEDERE NURSERY	ASSORTED PLANTS	1		100.00
INV 2117	14/03/2023	BELVEDERE NURSERY	MEMORIAL PARK		100.00	
EFT9937	19/04/2023	AUSTRALIA POST	POSTAGE CHARGES	1		193.92
INV 1012246992	03/03/2023	AUSTRALIA POST	GENERAL & RATES POSTAGE - FEBRUARY 2023		193.92	
EFT9938	19/04/2023	GREAT SOUTHERN FUEL SUPPLIES	DISTRIBUTOR CARDS	1		11.00
INV 15009734	16/03/2023	GREAT SOUTHERN FUEL SUPPLIES	REPLACEMENT FUEL CARDS		11.00	
EFT9939	19/04/2023	NARROGIN BETTA HOME LIVING	CONSUMABLES	1		109.00
INV 25710075615	16/03/2023	NARROGIN BETTA HOME LIVING	TV WALL BRACKET - 4 SHIRE STREET		109.00	
EFT9940	19/04/2023	PINGELLY QUALITY MEATS	SAUSAGES	1		40.00
INV 8	13/03/2023	PINGELLY QUALITY MEATS	BFB TRAINING 15/03/2023		40.00	
EFT9941	19/04/2023	BEST OFFICE SYSTEMS	PRINTING AND MAINTENANCE CHARGES	1		535.05
INV 614184	16/03/2023	BEST OFFICE SYSTEMS	TRAVEL COSTS - CHECK SCANNER SETTINGS		55.00	
					51	

INV 614805	28/03/2023	BEST OFFICE SYSTEMS	CESM AND ADMIN PRINTER CHARGES - 20/02/2023 TO 20/03/2023	480.05	
EFT9942	19/04/2023	SHIRE OF BROOKTON	REIMBURSEMENT OF CESM WAGES AND ON-COSTS	1	4,525.76
INV 9347	14/03/2023	SHIRE OF BROOKTON	OCTOBER TO DECEMBER	4,525.76	
EFT9943	19/04/2023	WHEATBELT ELECTRICS	ELECTRICAL SERVICES	1	5,037.83
INV 4453	02/10/2022	WHEATBELT ELECTRICS	REPAIR FAULT - TOWN HALL WIRING	1,722.09	
INV 4475	08/10/2022	WHEATBELT ELECTRICS	REPAIRS TO LIGHTING - CARAVAN PARK	253.59	
INV 4714	19/03/2023	WHEATBELT ELECTRICS	DISCONNECT POWER FOR BAR AREA - CHILDCARE BUILDING	258.48	
INV 4729	19/03/2023	WHEATBELT ELECTRICS	DISCONNECT POWER TO STOVE & SWITCHBOARD - TOWN HALL	1,413.50	
INV 4236	03/04/2023	WHEATBELT ELECTRICS	ELECTRICAL WORK - TRANSPORTABLE DONGA	1,390.17	
EFT9944	19/04/2023	AGAPE VENTURES	MEDICAL SERVICE FEES	1	16,843.60
INV 69880	13/03/2023	AGAPE VENTURES	FEBRUARY TO MARCH 2023	16,843.60	
EFT9945	19/04/2023	DC & SF SQUIERS	REIMBURSEMENT	1	275.00
INV 22032023	22/03/2023	DC & SF SQUIERS	PURCHASE OF STAFF LEAVING GIFT	275.00	
EFT9946	19/04/2023	RUBBER STAMP COMPANY PTY LTD	CONSUMABLES	1	40.80
INV 275758	14/03/2023	RUBBER STAMP COMPANY PTY LTD	2 X RED RUBBER STAMP PADS INCLUDING POSTAGE	40.80	
EFT9947	19/04/2023	CTI SECURITY SERVICES PTY LTD	ALARM MONITORING	1	164.59
INV CINS3143141	16/03/2023	CTI SECURITY SERVICES PTY LTD	ADMIN BUILDING CHARGES - 01/04/2023 TO 30/06/2023	164.59	
EFT9948	19/04/2023	WA CONTRACT RANGER SERVICES	RANGER SERVICES	1	731.50
INV 4587	18/03/2023	WA CONTRACT RANGER SERVICES	8 & 16 MARCH 2023	731.50	
EFT9949	19/04/2023	INDUSTRIAL POWER EQUIPMENT PTY LTD T/AS GARPEN	PART FOR SMALL PLANT	1	282.00
INV SI- 00209016	14/03/2023	INDUSTRIAL POWER EQUIPMENT PTY LTD T/AS GARPEN	6.5HP MOTOR RECOIL START - WORKSHOP COMPRESSOR	282.00	
EFT9950	19/04/2023	WALLIS COMPUTER SOLUTIONS	TECHNICAL SERVICES	1	11,563.20
INV 24956	15/03/2023	WALLIS COMPUTER SOLUTIONS	QUARTERLY CHARGES - ITS GOLD	6,474.60	
INV 24957	15/03/2023	WALLIS COMPUTER SOLUTIONS	QUARTERLY CHARGES - BKP DATTO & PLATINUM	3,392.40	
INV 24958	15/03/2023	WALLIS COMPUTER SOLUTIONS	QUARTERLY CHARGES - SYNERGYSOFT MSA	940.50	

EFT9959	19/04/2023	PINGELLY SOMERSET ALLIANCE INC	WATER USAGE CHARGES	1 50	74.00
INV 87527	16/03/2023	STEELOS GUNS AND OUTDOORS	AUSTRALIA DAY MEDALS 2023	60.00	
EFT9958	19/04/2023	STEELOS GUNS AND OUTDOORS	ENGRAVING	1	60.00
INV 03-7511	20/03/2023	PINGELLY IGA EXPRESS	BAGS OF POTTING MIX - AGE IS JUST A NUMBER PROGRAM	18.00	
INV 03-5211	14/03/2023	PINGELLY IGA EXPRESS	SURFACE SPRAY - SHIRE DEPOT	4.00	
INV 03/4913	13/03/2023	PINGELLY IGA EXPRESS	SUPPLIES - AGE IS JUST A NUMBER PROGRAM	39.04	
EFT9957	19/04/2023	PINGELLY IGA EXPRESS	ASSORTED SUPPLIES, FOOD AND REFRESHMENTS	1	61.04
INV DI25019127	22/03/2023	AGQUIRE RURAL HOLDINGS T/A BROOKTON RURAL TRADERS	RETICULATION PARTS - 17 ELIOT STREET	150.45	
INV DI25019096	21/03/2023	AGQUIRE RURAL HOLDINGS T/A BROOKTON RURAL TRADERS	RETICULATION PARTS - 17 ELIOT STREET	110.33	
INV DI25019070	20/03/2023	AGQUIRE RURAL HOLDINGS T/A BROOKTON RURAL TRADERS	PAINT TRAY & ROLLER KIT - TOWN HALL	28.10	
EFT9956	19/04/2023	AGQUIRE RURAL HOLDINGS T/A BROOKTON RURAL TRADERS	VARIOUS CONSUMABLES	1	288.88
INV 01600	15/03/2023	MCPEST PEST CONTROL	VARIOUS SHIRE LOCATIONS	660.00	
EFT9955	19/04/2023	MCPEST PEST CONTROL	SPIDER SPRAYING	1	660.00
INV 2300101	11/03/2023	NARROGIN TOWING (CUBY WINDSCREENS)	FIT RH DOOR GLASS - MOTOR GRADER PG7	2,340.75	
EFT9954	19/04/2023	NARROGIN TOWING (CUBY WINDSCREENS)	PART FOR PLANT	1	2,340.75
INV 4801010426	16/03/2023	COUNTRY PAINT SUPPLIES	PAINT AND ACCESSORIES - TOWN HALL	536.35	
EFT9953	19/04/2023	COUNTRY PAINT SUPPLIES	ASSORTED CONSUMABLES	1	536.35
INV 1455977	27/03/2023	E & MJ ROSHER PTY LTD	SEAT SWITCH - KUBOTA MOWER PROM7	17.52	
EFT9952	19/04/2023	E & MJ ROSHER PTY LTD	PART FOR PLANT	1	17.52
INV 1651	16/03/2023	LOCALISE PTY LIMITED	FRAMEWORK - PHASE 2	16,500.00	
EFT9951	19/04/2023	LOCALISE PTY LIMITED	CULTURE AND ARTS PROJECT	1	16,500.00
INV 24961	15/03/2023	WALLIS COMPUTER SOLUTIONS	QUARTERLY CHARGES - MSA-LOB-KDMARC	128.70	
INV 24959	15/03/2023	WALLIS COMPUTER SOLUTIONS	QUARTERLY CHARGES - MSA-MIAAS-SOPHOS	627.00	

INV 1274	21/03/2023	PINGELLY SOMERSET ALLIANCE INC	PAAA SENSORY GARDEN WATER USAGE - 11/01/2023 TO 10/03/2023		74.00	
EFT9960	19/04/2023	EDGE PLANNING & PROPERTY	PLANNING SERVICES	1		679.25
INV 2259	20/03/2023	EDGE PLANNING & PROPERTY	TOWN PLANNING SERVICES - FEBRUARY		679.25	
EFT9961	19/04/2023	UNIFORMS AT WORK	STAFF UNIFORM	1		70.40
INV 7118	27/02/2023	UNIFORMS AT WORK	STAFF UNIFORM		70.40	
EFT9962	19/04/2023	CROWN HOTELS PERTH	ACCOMMODATION	1		1,862.00
INV 1355963	02/10/2022	CROWN HOTELS PERTH	WALGA 2022 CONFERENCE - CR HOTHAM		367.00	
INV 1355967	02/10/2022	CROWN HOTELS PERTH	WALGA 2022 CONFERENCE - CR SINGH		367.00	
INV 1356040	02/10/2022	CROWN HOTELS PERTH	WALGA 2022 CONFERENCE - CR MCBURNEY		367.00	
INV 1356089	02/10/2022	CROWN HOTELS PERTH	WALGA 2022 CONFERENCE - CR MULRONEY		367.00	
INV 1365704	02/10/2022	CROWN HOTELS PERTH	LGPA CONFERENCE ACCOMMODATION AND BREAKFAST - CEO		394.00	
EFT9963	19/04/2023	BROOKTON 24/7 TOWING AND FREIGHT	TRANSPORT CHARGES	1		247.50
INV 09032023- 01	09/03/2023	BROOKTON 24/7 TOWING AND FREIGHT	TRANSPORT BUGGY - BROOKTON TO PINGELLY - SULKIES		247.50	
EFT9964	19/04/2023	STATEWIDE TRAFFIC WA	TRAFFIC MANAGEMENT PLAN	1		1,221.00
INV 361	16/03/2023	STATEWIDE TRAFFIC WA	ANZAC DAY 2023 TRAFFIC MANAGEMENT PLAN	,	1,221.00	
EFT9966	20/04/2023	TELSTRA	TELEPHONE, INTERNET AND DIRECTORY CHARGES	1		2,170.88
INV K370753411-9	18/03/2023	TELSTRA	11/03/2023 TO 10/04/2023	2	2,170.88	
	20/04/2023	SULLIVAN LOGISTICS PTY	FREIGHT CHARGES	1		36.54
INV 31374	19/03/2023	SULLIVAN LOGISTICS PTY	10/03/2023 FROM MATILDA AUTO		36.54	
EFT9968	20/04/2023	ST JOHN AMBULANCE AUSTRALIA (WA) INC.	FIRST AID KITS	1		59.94
INV FAINV0106420	13/03/2023	ST JOHN AMBULANCE AUSTRALIA (WA) INC.	SMALL LEISURE SOFT CASE FIRST AID KIT - ISUZU TRUCK PT22 AND ISUZU TRUCK PT21		59.94	
	20/04/2023	HANCOCKS HOME HARDWARE	CONSUMABLES	1		37.50
INV 431377	10/03/2023	HANCOCKS HOME HARDWARE	DOOR LOCKS - TOWN HALL		37.50	
EFT9970	20/04/2023	AUSTRALIA POST	POSTAGE	1		101.87
INV 1012325141	03/04/2023	AUSTRALIA POST	GENERAL POSTAGE - MARCH 2023		101.87	
	20/04/2023	OFFICEWORKS LTD	STATIONERY ORDER	1		359.36

14/03/2023	OFFICEWORKS LTD	ASSORTED STATIONERY ITEMS	359.36	
20/04/2023	LGISWA	INSURANCE CLAIM EXCESS	1	300.00
27/03/2023	LGISWA	EXCESS FOR NEW WINDOW - MAZDA CX-5B	300.00	
20/04/2023	BROOKTON PLUMBING	PLUMBING SERVICES	1	1,788.50
20/03/2023	BROOKTON PLUMBING	REPAIRS TO LEAK IN HOTWATER SYSTEM PIPE - 9A WEBB ST	386.00	
30/03/2023	BROOKTON PLUMBING	REPAIR LEAKING WATER PIPE - SWIMMING POOL	1,402.50	
20/04/2023	WHEATBELT ELECTRICS	ELECTRICAL SERVICES	1	5,681.96
24/05/2022	WHEATBELT ELECTRICS	ELECTRICAL CONTROL REPAIRS - FIRE PUMP PRACC	538.69	
19/03/2023	WHEATBELT ELECTRICS	SOFT STARTER PUMP & INSTALLATION - EFFLUENT POND	4,043.27	
02/04/2023	WHEATBELT ELECTRICS	REPAIRS TO STAFF KITCHEN URN - ADMIN BUILDING	1,100.00	
20/04/2023		HIRE OF PLANT	1	307.95
24/03/2023	COATES HIRE OPERATIONS	PORTABLE TRAFFIC LIGHTS - 25/02/2023 TO 01/03/2023	307.95	
20/04/2023	WALLIS COMPUTER	TECHNICAL SUPPORT	1	165.00
15/03/2023	WALLIS COMPUTER	QUARTERLY CHARGES - MSA-MIAAS-WCSEQUIP	165.00	
20/04/2023	E & MJ ROSHER PTY LTD	PART FOR PLANT	1	8,625.47
19/01/2023	E & MJ ROSHER PTY LTD	GRASS CATCHER - KUBOTA MOWER PROM8	2,730.47	
23/03/2023	E & MJ ROSHER PTY LTD	MOWER DECK REAR DISCHARGE & WIDER FENDER KIT - KUBOTA MOWER	5,895.00	
20/04/2023	NUTRIEN AG SOLUTIONS	PARTS FOR MAINTENANCE	1	44.00
09/02/2023	NUTRIEN AG SOLUTIONS	COMPRESSION FEMALE ADAPTOR 90MMX2IN - SHIRE PARK	44.00	
20/04/2023	QUALITY PRESS	FIRE PERMIT BOOKS	1	108.90
23/11/2022	QUALITY PRESS	DFES #15 BUSH FIRES ACT INFRINGEMENT NOTICE	108.90	
20/04/2023	FRONTLINE FIRE AND RESCUE EQUIPMENT	BUSHFIRE PPE 1		2,941.57
28/02/2023	FRONTLINE FIRE AND	BUSHFIRE PPE REQUISITES	2,941.57	
20/04/2023	JH COMPUTER SERVICES	TECHNICAL SERVICES	1	12,892.00
05/04/2023	JH COMPUTER SERVICES	FORTIGATE 60F FIREWALL SUBSCRIPTION 3 YEARS, FORTIGATE 60F FIREWALL CONFIGURATION AND INSTALLATION, BACKUP HARDWARE, CONTRACT COMMENCEMENT	8,140.00	
05/04/2023	JH COMPUTER SERVICES PTY LTD	APRIL CONTRACT CHARGES, DATTO BACKUP, CYBER SECURITY BACKUP FOR ALERTS AND MONITORING PCS	4,752.00	
	20/04/2023 20/04/2023 20/04/2023 20/04/2023 20/04/2023 24/05/2022 19/03/2023 24/03/2023 24/03/2023 24/03/2023 20/04/2023 20/04/2023 23/03/2023 20/04/2023 20/04/2023 20/04/2023 20/04/2023 20/04/2023 20/04/2023 20/04/2023 20/04/2023 20/04/2023 20/04/2023	20/04/2023 LGISWA 27/03/2023 LGISWA 20/04/2023 BROOKTON PLUMBING 20/03/2023 BROOKTON PLUMBING 30/03/2023 BROOKTON PLUMBING 20/04/2023 WHEATBELT ELECTRICS 24/05/2022 WHEATBELT ELECTRICS 19/03/2023 WHEATBELT ELECTRICS 20/04/2023 COATES HIRE OPERATIONS PTY LTD 24/03/2023 COATES HIRE OPERATIONS PTY LTD 20/04/2023 WALLIS COMPUTER SOLUTIONS 15/03/2023 WALLIS COMPUTER SOLUTIONS 20/04/2023 E & MJ ROSHER PTY LTD 19/01/2023 E & MJ ROSHER PTY LTD 23/03/2023 E & MJ ROSHER PTY LTD 20/04/2023 NUTRIEN AG SOLUTIONS 09/02/2023 NUTRIEN AG SOLUTIONS 20/04/2023 QUALITY PRESS 23/11/2022 QUALITY PRESS 23/11/2022 QUALITY PRESS 20/04/2023 FRONTLINE FIRE AND RESCUE EQUIPMENT 28/02/2023 FRONTLINE FIRE AND RESCUE EQUIPMENT 20/04/2023 JH COMPUTER SERVICES PTY LTD 05/04/2023 JH COMPUTER SERVICES PTY LTD </td <td>LGISWA LGISWA EXCESS FOR NEW WINDOW - MAZDA CX-5B 20/04/2023 BROOKTON PLUMBING REPAIRS TO LEAK IN HOTWATER SYSTEM PIPE - 9A WEBB ST 30/03/2023 BROOKTON PLUMBING REPAIRS TO LEAK IN HOTWATER SYSTEM PIPE - 9A WEBB ST 30/03/2023 BROOKTON PLUMBING REPAIR LEAKING WATER PIPE - SWIMMING POOL 20/04/2023 WHEATBELT ELECTRICS ELECTRICAL SERVICES 24/05/2022 WHEATBELT ELECTRICS ELECTRICAL CONTROL REPAIRS - FIRE PUMP PRACC 19/03/2023 WHEATBELT ELECTRICS SOFT STARTER PUMP & INSTALLATION - EFFLUENT POND 20/04/2023 WHEATBELT ELECTRICS REPAIRS TO STAFF KITCHEN URN - ADMIN BUILDING 20/04/2023 WHEATBELT ELECTRICS REPAIRS TO STAFF KITCHEN URN - ADMIN BUILDING 20/04/2023 WHEATBELT ELECTRICS REPAIRS TO STAFF KITCHEN URN - ADMIN BUILDING 20/04/2023 WHEATBELT ELECTRICS REPAIRS TO STAFF KITCHEN URN - ADMIN BUILDING 20/04/2023 WHEATBELT ELECTRICS REPAIRS TO STAFF KITCHEN URN - ADMIN BUILDING 20/04/2023 WHEATBELT ELECTRICS REPAIRS TO STAFF KITCHEN URN - ADMIN BUILDING 20/04/2023 WHEATBELT ELECTRICS REPAIRS TO STAFF KITCHEN URN - ADMIN BUILDING 20/04/2023 WHEATBELT ELECTRICS REPAIRS TO STAFF KITCHEN URN - ADMIN BUILDING 20/04/2023 WHEATBELT ELECTRICS REPAIRS TO STAFF KITCHEN URN - ADMIN BUILDING 20/04/2023 WHEATBELT ELECTRICS REPAIRS TO STAFF KITCHEN URN - ADMIN BUILDING 20/04/2023 WHEATBELT ELECTRICS REPAIRS TO STAFF KITCHEN URN - ADMIN BUILDING 20/04/2023 WHEATBELT ELECTRICS BUSHING THE OWN - ADMIN BUILDING REPAIRS TO STAFF KITCHEN URN - ADMIN BUILDING 20/04/2023 PART FOR PLANT BUSHING THE OWN - ADMIN BUILDING 20/04/2023 PART FOR PLANT BUSHING THE OWN - ADMIN BUILDING 20/04/2023 PART FOR PLANT BUSHING THE OWN - ADMIN BUILDING PART FOR PLANT BUSHING THE OWN - ADMIN BUILDING BUSHING THE PLANT RESCUE EQUIPMENT TECHNICAL SERVICES PART FOR PLANT BUSHING THE OWN - ADMIN BUILDING PART F</td> <td> 2004/2023</td>	LGISWA LGISWA EXCESS FOR NEW WINDOW - MAZDA CX-5B 20/04/2023 BROOKTON PLUMBING REPAIRS TO LEAK IN HOTWATER SYSTEM PIPE - 9A WEBB ST 30/03/2023 BROOKTON PLUMBING REPAIRS TO LEAK IN HOTWATER SYSTEM PIPE - 9A WEBB ST 30/03/2023 BROOKTON PLUMBING REPAIR LEAKING WATER PIPE - SWIMMING POOL 20/04/2023 WHEATBELT ELECTRICS ELECTRICAL SERVICES 24/05/2022 WHEATBELT ELECTRICS ELECTRICAL CONTROL REPAIRS - FIRE PUMP PRACC 19/03/2023 WHEATBELT ELECTRICS SOFT STARTER PUMP & INSTALLATION - EFFLUENT POND 20/04/2023 WHEATBELT ELECTRICS REPAIRS TO STAFF KITCHEN URN - ADMIN BUILDING 20/04/2023 WHEATBELT ELECTRICS REPAIRS TO STAFF KITCHEN URN - ADMIN BUILDING 20/04/2023 WHEATBELT ELECTRICS REPAIRS TO STAFF KITCHEN URN - ADMIN BUILDING 20/04/2023 WHEATBELT ELECTRICS REPAIRS TO STAFF KITCHEN URN - ADMIN BUILDING 20/04/2023 WHEATBELT ELECTRICS REPAIRS TO STAFF KITCHEN URN - ADMIN BUILDING 20/04/2023 WHEATBELT ELECTRICS REPAIRS TO STAFF KITCHEN URN - ADMIN BUILDING 20/04/2023 WHEATBELT ELECTRICS REPAIRS TO STAFF KITCHEN URN - ADMIN BUILDING 20/04/2023 WHEATBELT ELECTRICS REPAIRS TO STAFF KITCHEN URN - ADMIN BUILDING 20/04/2023 WHEATBELT ELECTRICS REPAIRS TO STAFF KITCHEN URN - ADMIN BUILDING 20/04/2023 WHEATBELT ELECTRICS REPAIRS TO STAFF KITCHEN URN - ADMIN BUILDING 20/04/2023 WHEATBELT ELECTRICS REPAIRS TO STAFF KITCHEN URN - ADMIN BUILDING 20/04/2023 WHEATBELT ELECTRICS BUSHING THE OWN - ADMIN BUILDING REPAIRS TO STAFF KITCHEN URN - ADMIN BUILDING 20/04/2023 PART FOR PLANT BUSHING THE OWN - ADMIN BUILDING 20/04/2023 PART FOR PLANT BUSHING THE OWN - ADMIN BUILDING 20/04/2023 PART FOR PLANT BUSHING THE OWN - ADMIN BUILDING PART FOR PLANT BUSHING THE OWN - ADMIN BUILDING BUSHING THE PLANT RESCUE EQUIPMENT TECHNICAL SERVICES PART FOR PLANT BUSHING THE OWN - ADMIN BUILDING PART F	2004/2023

EFT9982	20/04/2023	AUTOPRO NORTHAM	PARTS FOR SMALL PLANT	1	398.94
INV 1047752	15/02/2023	AUTOPRO NORTHAM	LED LAMP - BACKHOE LOADER PBH3 139		
INV 1050184	28/02/2023	AUTOPRO NORTHAM	2X GME BATTERIES - WICKEPIN PINGELLY ROAD JOB RRG05 25		
EFT9983	20/04/2023	INTERFIRE AGENCIES	FIRE FIGHTING 1		441.94
INV 13914	24/03/2023	INTERFIRE AGENCIES	PPE	441.94	
EFT9984	20/04/2023	PINGELLY COMMUNITY CRAFT CENTRE	CARAVAN PARK TAKINGS COMMISSION	1	433.45
INV 134	04/04/2023	PINGELLY COMMUNITY CRAFT CENTRE	MARCH 2023	433.45	
EFT9985	21/04/2023	AUSTRALIAN TAXATION OFFICE	GST LIABILITY	1	53,230.00
INV 20042023	20/04/2023	AUSTRALIAN TAXATION OFFICE	MARCH 2023	53,230.00	
EFT9986	21/04/2023	LM PAVING & CONCRETE	FOOTPATH WORKS	1	68,530.00
INV 1702	24/03/2023	LM PAVING & CONCRETE	SUPPLY AND CONSTRUCTION OF FOOTPATHS - FINAL PAYMENT	68,530.00	
TOTAL EFT					224767.34
	1				
CHEQUE NUMBER	DATE	CREDITOR	INVOICE DESCRIPTION	BANK INVOICE CODE AMOUNT	TOTAL
24929	19/04/2023	SYNERGY	SYNERGY ACCOUNT CHARGES	1	13,404.03
INV SYN - JAN TO MAR 23	17/03/2023	SYNERGY	VARIOUS SHIRE PROPERTIES 12,52		
	4=1001000	0) () (=== 0) (

CHEQUE NUMBER	DATE	CREDITOR	INVOICE DESCRIPTION	BANK CODE	INVOICE AMOUNT	TOTAL
24929	19/04/2023	SYNERGY	SYNERGY ACCOUNT CHARGES	1		13,404.03
INV SYN - JAN TO MAR 23	17/03/2023	SYNERGY	VARIOUS SHIRE PROPERTIES		12,528.92	
INV SYN - JAN TO MAR 23	17/03/2023	SYNERGY	VARIOUS SHIRE PROPERTIES		875.11	
24930	20/04/2023	SYNERGY	STREET LIGHT CHARGES	1		2,899.04
INV 2025800294	03/04/2023	SYNERGY	25/02/2023 TO 24/03/2023		2,899.04	
TOTAL CHEQUE						16,303.07

PAYROLL	DATE	CREDITOR	INVOICE DESCRIPTION	BANK CODE	INVOICE AMOUNT	TOTAL
DD13570.1	11/04/2023	AWARE SUPER	PAYROLL DEDUCTIONS	1		7,631.61
DD13570.2	11/04/2023	COLONIAL FIRSTSTATE FIRSTCHOICE PERSONAL SUPER	SUPERANNUATION CONTRIBUTIONS	1		540.01
DD13570.3	11/04/2023	AUSTRALIAN SUPER	SUPERANNUATION CONTRIBUTIONS	1		983.42
DD13570.4	11/04/2023	PRIME SUPER	SUPERANNUATION CONTRIBUTIONS	1	5	6 240.01

DD13570.5	11/04/2023	HOSTPLUS	SUPERANNUATION CONTRIBUTIONS	1	350.41
DD13570.6	11/04/2023	AMP SUPER FUND	SUPERANNUATION CONTRIBUTIONS	1	213.61
DD13570.7	11/04/2023	MLC	SUPERANNUATION CONTRIBUTIONS	1	249.61
DD13570.8	11/04/2023	AUSTRALIAN RETIREMENT TRUST	SUPERANNUATION CONTRIBUTIONS	1	126.36
EFT9933	19/04/2023	CHILD SUPPORT AGENCY	PAYROLL DEDUCTIONS	1	470.53
EFT9965	19/04/2023	WEST AUSTRALIAN SHIRE COUNCILS & MUNICIPAL ROAD BOARDS AND PARKS LGRCEU	PAYROLL DEDUCTIONS	1	132.00
DD13588.1	25/04/2023	AWARE SUPER	PAYROLL DEDUCTIONS	1	7,618.81
DD13588.2	25/04/2023	COLONIAL FIRSTSTATE FIRSTCHOICE PERSONAL SUPER	SUPERANNUATION CONTRIBUTIONS	1	515.33
DD13588.3	25/04/2023	AUSTRALIAN SUPER	SUPERANNUATION CONTRIBUTIONS	1	1,170.26
DD13588.4	25/04/2023	PRIME SUPER	SUPERANNUATION CONTRIBUTIONS	1	240.01
DD13588.5	25/04/2023	HOSTPLUS	SUPERANNUATION CONTRIBUTIONS	1	357.27
DD13588.6	25/04/2023	AMP SUPER FUND	SUPERANNUATION CONTRIBUTIONS	1	213.61
DD13588.7	25/04/2023	MLC	SUPERANNUATION CONTRIBUTIONS	1	257.31
DD13588.8	25/04/2023	AUSTRALIAN RETIREMENT TRUST	SUPERANNUATION CONTRIBUTIONS	1	148.93
TOTAL PAYROLL				· · · · · · · · · · · · · · · · · · ·	21,459.10

DIRECT DEBIT	DATE	CREDITOR	INVOICE DESCRIPTION	BANK CODE	INVOICE AMOUNT	TOTAL
DD13577.1	14/04/2023	BENDIGO BANK CREDIT CARDS	EMCS CREDIT CARD RECONCILIATION - MARCH 2023	1		35.20
INV 14042023	14/04/2023	BENDIGO BANK CREDIT CARDS	08/03/2023 NORTHAM CAR WASH - ULTIMATE WASH FOR EMCS CAR \$20.20 15/03/2023 PINGELLY POST OFFICE - WORKING WITH CHILDREN APPLICATION - AGE IS JUST A NUMBER \$11.00 27/03/2023 BENDIGO BANK - CREDIT CARD FEE \$4.00	1	35.20	
DD13578.1	14/04/2023	BENDIGO BANK CREDIT CARDS	EMW CREDIT CARD RECONCILIATION MARCH 2023	1		4.00
INV 14042023	14/04/2023	BENDIGO BANK CREDIT CARDS	30/03/2023 BENDIGO BANK - CREDIT CARD FEE \$4.00	1	4.00	
DD13585.1	21/04/2023	BENDIGO BANK CREDIT CARDS	CEO CREDIT CARD RECONCILIATION - MARCH 2023	1		1,035.20

INV 14042023	14/04/2023	BENDIGO BANK CREDIT	01/03/2023 PINGELLY IGA - SUGAR, MILK POWDER, DRIVER REVIVER \$16.84	1 1,035.20	
		CARDS	01/03/2023 PINGELLY IGA - BISCUITS, DRIVER REVIVER \$17.50		
			11/03/2023 BUNNINGS - PLANT POTS, AGE IS JUST A NUMBER \$52.80		
			14/03/2023 FACEBOOK - ADVERTISING, BUSINESS PLANNING FUND \$343.76		
			14/03/2023 FACEBOOK - ADVERTISING, YOUTH BASKETBALL \$29.84		
			14/03/2023 FACEBOOK - ADVERTISING, YOUTH BASKETBALL \$165.00		
			14/03/2023 FACEBOOK - INTERNATIONAL TRANSACTION FEE \$16.16		
			22/03/2023 BUNNINGS - PLANTS AND SOIL, AGE IS JUST A NUMBER \$60.48		
			24/03/2023 THE WEST AUSTRALIAN / DIGITAL ARCHIVE - 24 HOUR SUBSCRIPTION, BUSH FIRE		
			LOCAL LAW 11/01/2023 \$8.00		
			29/03/2023 EDWARDO ROKEBY FLORIST - FLOWERS FOR CR MULRONEY \$83.00		
			31/03/2023 ZOOM - ANNUAL SUBSCRIPTION FEE, 29/03/2023 TO 28/03/2024 \$230.89		
			31/03/2023 ZOOM - INTERNATIONAL TRANSACTION FEE \$6.93		
			30/03/2023 BENDIGO BANK - CREDIT CARD FEE \$4.00		
TOTAL DD					1,074.40
GRAND					263,603.91
TOTAL					203,003.91

15.3 Budget Amendment- purchase Forest mulcher for vegetation clearing

File Reference: ADM0067
Location: Not Applicable
Applicant: Not Applicable

Author: Executive Manager Corporate Services

Disclosure of Interest: Nil Attachments: Nil Previous Reference: Nil

Summary

To consider the purchase of a forest mulching head to facilitate vegetation clearing and fire mitigation activities throughout the Shire of Pingelly.

Background

The Shire of Pingelly conducted extensive mulching and roadside vegetation clearing in the 21/22 financial year. To ensure that the work was carried out in the safest most cost-effective manner, the Shire hired a forest mulching machine. That round of mitigation works included both rural roads and DFES fire mitigation. The works were funded by both Local Roads and Community Infrastructure Phase 2 grant and the DFES Fire Mitigation Grant. The conditions of the grants did not permit the purchase of capital equipment, so hiring the head was the only option. It gave the Shire the opportunity to work with the mulching head to assess its suitability and compatibility with our existing plant. The operators and Executive team were very impressed with volume and size of the trees and branches it was able to mulch and by running back over the piles of debris it reduced the mulch further and provided a tidy effective water saving layer to the verge. The fire risk and depth of remaining litter was very effectively reduced. The effective speed and ground coverage cannot be matched with any manpower or other machines. Safely operated by a single diver is also an advantage and provides labour and machine savings providing greater efficiencies.

The Shire already has the adapter to be able to use the mulching head with both the skid steer and the loader.











Comment

The mid-year budget review was adopted before consideration was made regarding the current strategy for vegetation reduction. Assessment was made when the mulching head was first hired. The funding offset for this purchase as been identified as the roads maintenance budget where additional savings will be made owning and operating the head.

The cost savings purchasing and depreciating the plant versus hire of the machine are considerable. The hire cost was \$523.64 per day. The total cost of the EuroMulcher 64cc SSQ160 is \$34,273. Over 5 years lifespan it will cost \$572.12 per month.

Any mitigation work undertaken by the Shire will be charged at a commercial rate with an operator. There is the possibility to recover the full cost of the head in the first 12 months, based on the current mitigation proposal.

Having it available as needed allows the Shire the opportunity to maximise its use when the weather and conditions are opportune. It is also suitable for use with fallen trees in conjunction with chainsaws, speeding up the process.

No additional burning would be needed in both the townsite and rural areas after mulching. This reduces the cost to the Shire needing fewer personnel and creating less smoke in the townsite.

The 2022 Pingelly Perception Survey identified roads as the single highest priority for the Shire. The purchase of this equipment will greatly assist in the improved maintenance of our roads and significantly tackling this issue.

<u>Summary</u>

The net cost to Council for the purchase of the forest mulching head is zero with the savings reduction in the roads maintenance budgeted expenditure.

Consultation

No external consultation is required for this item.

Statutory Environment

Local Government Act 1995 Section 6.2 Municipal Budget.

Local Government (Financial Management) Regulations 1996.

Regulation 33A Review of Budget

- (1) Between 1 January and 31 March in each year a local government is to carry out a review of its annual budget for that year.
- (2) Within 30 days after a review of the annual budget of a local government is carried out it is to be submitted to the council.
- (3) A council is to consider a review submitted to it and is to determine whether or not to adopt the review, any parts of the review or any recommendations made in the review.
- (4) Within 30 days after a council has made a determination, a copy of the review and determination is to be provided to the Department of Local Government, Sport & Cultural Industries.

Policy Implications

There are no policy implications.

Financial Implications

Specific financial implications are as outlined in the comment section of this report.

Strategic Implications

Otratogio imprioationo				
Goal 5	Innovation Leadership and Governance			
Outcome 5.6	Financial systems are effectively managed			
Strategy 5.6.1	Financial management and reporting systems are able to deliver on all administrative and management functions (including reporting) and long-term financial planning requirements			

Risk Implications

Risk	Reputational - Public confidence in the Shire acting on their feedback on the Community Perception Survey outlining the importance of undertaking the vegetation and hazard reduction works would be diminished
Risk Rating (Prior to Treatment or Control)	Low (4)
Principal Risk Theme	Reputational / Legislative
Risk Action Plan (Controls or Treatment Proposed)	Nil

Risk Matrix

Consequence		Insignificant	Minor	Moderate	Major	Catastrophic
Likelihood		1	2	3	4	5
Almost Certain	5	Medium (5)	High (10)	High (15)	Extreme (20)	Extreme (25)
Likely	4	Low (4)	Medium (8)	High (12)	High (16)	Extreme (20)
Possible	3	Low (3)	Medium (6)	Medium (9)	High (12)	High (15)
Unlikely	2	Low (2)	Low (4)	Medium (6)	Medium (8)	High (10)
Rare	1	Low (1)	Low (2)	Low (3)	Low (4)	Medium (5)

V	oti	ng	R	eq	uir	em	ents
-							

Absolute Majority

Officer's Recommendation:

That Council adopts the 2022/23 Budget amendment to purchase the forest mulching head for \$34,273 and the reduction in budgeted expenditure for roads maintenance by the \$34,273.

Moved:	Seconded:

16. DIRECTORATE OF WORKS

16.1 Proposed Shed

File Reference: A4155

Location: Lot 390 – 60 Pitt Street

Applicant: Alfred Traber

Author: Administration Officer Technical

Disclosure of Interest: Nil

Attachments: Attachment Number

Previous Reference: Nil

Summary

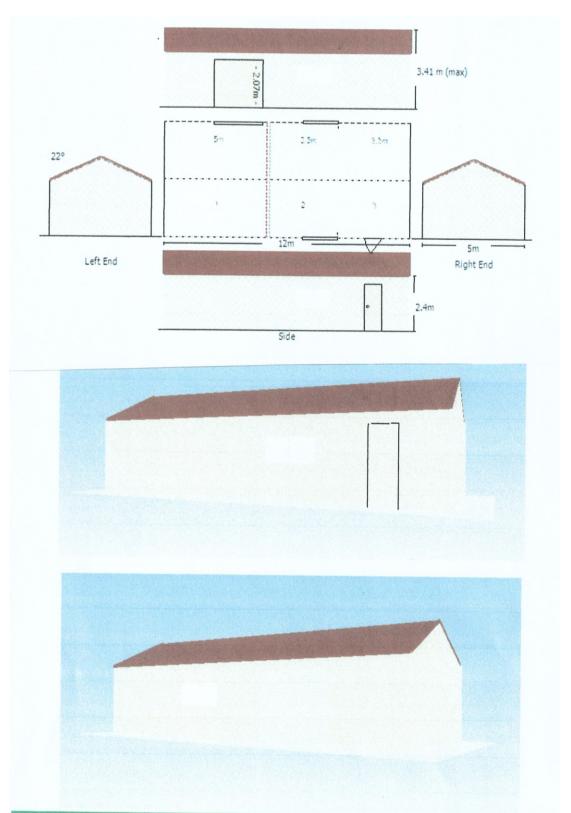
Council to consider an application for an additional shed at Lot 390 – 60 Pitt Street, Pingelly.

Background

The applicant has submitted an application for development consent for another proposed shed with an area of $60m^2$ at Lot 390-60 Pitt Street. There are already existing sheds on the property one which has an area of $160m^2$ and old shed that total $38m^2$ the new proposed shed will be replacing the existing older shed this will create a total outbuilding are of $218m^2$ for the property.

This application is required to be referred to Council as the new shed will further increase the existing outbuilding area bringing it over the requirements of 75m² for the residential zoning of R10/R20as referenced in the Shire of Pingelly's Policy 13.2 Outbuildings.





DESIGN FACTORS:

Wind Region: Reg A Topography: 1 Terrain Category: TCat 2 Importance Level: 2 Shielding: 1

Site wind speed in m/s (ultimate limit state) = 40.95

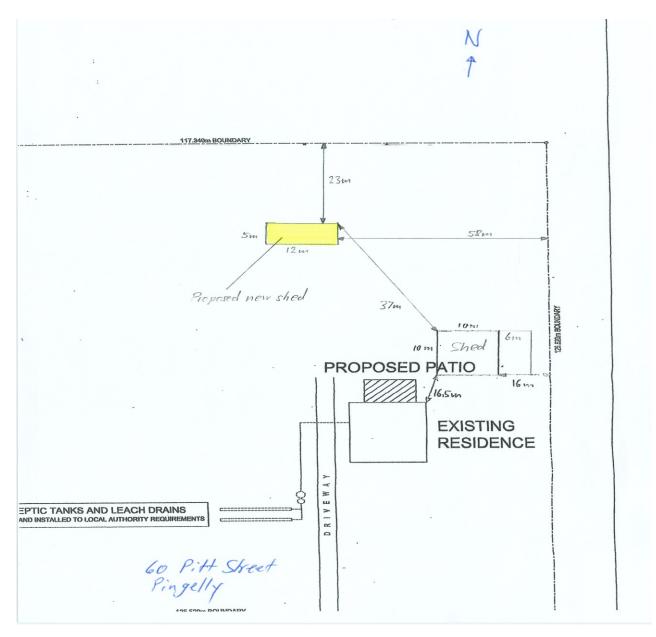
BUILDING SUMMARY:

WIDTH 5m (span)

12m consisting of 3 bays each at 5m, 3.5m and 3.5m m centres LENGTH

HEIGHT 2.4m (eaves) it has a roof pitch of 22Deg

COLUMN FIXINGS:



Comment

The shed is proposed to be located at Lot 390 – 60 Pitt Street, Pingelly, which is zoned residential with an R10/R20 code and a total lot area of 14886m². The shed will be constructed in colorbond materials and be located on the eastern boundary of the property setback 10m from that boundary abutting but not joining the existing shed.

The shed will have a total area of 60m² with a gable height of 3.41m and will be used as a workshop and storage. With the existing sheds on the property totalling 196m² will create a totaloutbuilding area of 218m².

There will be no over shadowing issues with neighbouring properties because of the area size of Lot 390 – 60 Pitt Street and the shed is setback back some distance from the adjoining properties which are vacant land.

There will be no overshadowing issues with neighbouring properties due to the size of the property and distances buildings are from boundaries.

Consultation

Nii

Statutory Environment

Shire of Pingelly's Local Planning Scheme No.3

Policy Implications

"Outbuildings that do not detract from the streetscape or the visual amenity of the residents or neighbouring properties."

Buildings are to comply with any local planning policy made under the Scheme in respect of the design of carports and garages, including the colour, scale, materials and roof pitch of buildings. This policy provides design requirements for carports and garages; however it doesnot interfere with any other requirement of the Residential Design Codes relating to carports and garages.

This policy does not alter or change in any way the acceptable development criteria of the Residential Design Codes currently in force.

Within all "Residential" and "Rural Residential" zoned areas of the Shire and on Farming zonedlots with an area of 2ha or less except as otherwise stated, planning consent for all outbuildings required. If planning consent is granted, building approval will be issued for outbuildings which are appurtenant to a dwelling, provided all boundary setbacks and building separation requirements have been complied with, the building is of single storey construction, located behind any residence on-site and provided the proposed development complies with the following:

- 1. In any residential zone with an R10 code or above in the Shire:
 - a. Non-masonry construction, where the total non-masonry outbuilding area does not exceed 60m² and the total outbuilding area does not exceed 75m²;
 - b. Masonry or other approved construction, where the total outbuilding area has walls constructed of the same materials and appearance as the house and does not exceed 75 m² and no parapet wall is greater in length than 8 m;
 - c. Wall height of any outbuildings not to exceed 3m. This height limitation also applies to parapet walls. In the case of gable roof construction, the maximum building heightis not to exceed 4.2m:
 - d. Prior to considering a parapet wall construction over 8m in length, the applicant will present Council with written agreement to the same by any affected adjoining landowner;
 - e. No planning consent or building licence approval will be granted or issued for any outbuildings, on any Residential zoned lot, which does not contain a residence;
 - f. The applicant providing the Shire with a written undertaking that the outbuilding constructed, will only be used for the purpose permitted within the zone in which it is located, under the provisions of the Shire's operative Local Planning Scheme;
 - g. Any development application which does not comply with the above, shall be referred to Council for consideration.

Financial Implications

There are no known financial implications.

Strategic Implications

Goal 3	Built Environment
Outcome 3.2	New development (including commercial) is of a high quality and contributes positively to the character and appearance of the town
Strategy 3.2.1	Encourage new developments to be designed and built in a way that reduces pressure on and demand for resources (e.g. energy efficiency and water conservation) and gives priority to development/ infill of currently zoned land.

Risk Implications

Risk	The key risk arises from the failure to consult with
	neighbouring properties resulting in complaints.
Risk Rating (Prior to Treatment or Control)	Low (4)
Principal Risk Theme	Reputational
Risk Action Plan (Controls or Treatment	Nil
Proposed)	

Risk Matrix

Consequence		Insignificant	Minor	Moderate	Major	Catastrophic
Likelihood		1	2	3	4	5
Almost Certain	5	Medium (5)	High (10)	High (15)	Extreme (20)	Extreme (25)
Likely	4	Low (4)	Medium (8)	High (12)	High (16)	Extreme (20)
Possible	3	Low (3)	Medium (6)	Medium (9)	High (12)	High (15)
Unlikely	2	Low (2)	Low (4)	Medium (6)	Medium (8)	High (10)
Rare	1	Low (1)	Low (2)	Low (3)	Low (4)	Medium (5)

Unlikely	2	Low (2)	Low (4)	Medium (6)	Medium (8)	High (10)
Rare	1	Low (1)	Low (2)	Low (3)	Low (4)	Medium (5)
Voting Requirements: Simple majority						
Officer's Recommendation:						
That Council g and storage at and not for cor	Lot 3	390 – 60 Pitt Str	eet, Pingelly.	•		-
Moved:			Second	ded:		

17. ELECTED MEMBERS MOTIONS OF WHICH PREVIOUS NOTICE HAS BEEN GIVEN

18. NEW OR URGENT BUSINESS INTRODUCED BY DECISION OF THE MEETING
New business of an urgent nature introduced by decision of the meeting. Best practice provides

time for	ncil should only consider items that have been included on the Agenda (to allow ample Councillors to research prior to the meeting) and which have an Officer Report (to he background to the issue and a recommended decision).
<u>19. C</u>	ONFIDENTIAL ITEMS
Recom	mendation:
	irsuant to Section 5.23 of the Local Government Act 1995 these items be dealt ith the public excluded as the item deals with matters of a confidential nature.
Moved	Seconded:
Voting Absolu	onfidential Item - Tender - Design and Construction of the West Pingelly ushfire Brigade Building Requirements te Majority 's Recommendation:
constr 2023/2	ouncil accepts the Tender submitted by MGI Construction for the design and uction of the West Pingelly Bushfire Brigade Building over the 2022/23 and 024 financial years subject to a written approval from the Department of Fire nergency Services for a budget overspend.
Moved	:Seconded:
Recom	mendation:
That th	e meeting be re-opened to the public.

Moved: Seconded:

20. CLOSURE OF MEETING

The Chairman to declare the meeting closed.